

LIVE CENTRES FACE DRIVERS









Table of contents

LIVE CENTRES | FACE DRIVERS

Live centres	
Pro - carbide insert	2008
Pro - standard design	2010
Pro - cylindrical shank	2012
Pro - high precision design	2013
Pro - extended centre point	2014
Pro - profiled, extended centre point	2015
Orange Line	2016
Heavy - extended centre point	2017
Speed - extended centre point	2019
Slim - standard design	2020
Slim - extended centre point	2021
Slim - profiled, extended centre point	2022
Control - standard design	2023
Control - extended centre point	2024
Flex - interchangeable inserts	2025
Revolving centering taper	
MZK	2030
Solid centres	
FZS	2034
Constant face drivers	
CoE - turning and milling	2040
CoA - turning	2043
CoK - power-operated 8-80 mm	2052
Special solutions	2055

Errors and corrections are reserved!

Operation guide

	9	C						C	ť	6					
PRO	HM Pro Carbid	o le insert							MG Pro ith carb) Dide inse	ert and	draw-c	off nut		
Size MT	2	3	3	4		5	6	2	;	3	3	4	5		6
Workpiece weight max. (kg)	120	240	360	5	00	1000	1800	12	20 2	240	360	500	10	000	1800
Concentricity deviation max. (mm)			0,0	05			0,01				0,005				0,01
Speed max min ⁻¹	7000	6300	500	0 3	800	3000	2600	70	000	6300	5000	3800	о 30	000	2600
Page				2008	3						2	009			
	D														
PRO	H Pro Standa	ard desig	gn							HG Pr Stand	o ard des	ign witł	h draw	-off nu	t
Size MT	1	2	3 (3	4	5	6	6	Metr.80	2	3	3	4	5	6
Workpiece weight max. (kg)	100	200	400 క	500	800	2000	3500	5000	7500	200	400	500	800	2000	3500
Concentricity deviation max. (mm)			0,00	5			0,008	0,01	0,015			0,005			0,008
Speed max min ⁻¹	7000	7000	6300 8	5000	3800	3000	2600	1500	1500	7000	6300	5000	3800	3000	2600
Page					2010							20	11		
	6.	6				9	X	R							
PRO	1	-	U				-	0							
	HZA Pr Cylindr	ro rical sha	nk				Pro ph prec	ision d	design						
Size ZA / MT		rical sha	nk A 25		A 32			ision o	design	4		5		6	
	Cylindr	rical sha Z			A 32 00	Hię	gh prec			4 800)	5	D	6)
Size ZA / MT	Cylindr ZA 20	rical sha Z	A 25	4		Hiç 2	gh prec	3		800)),003		0)
Size ZA / MT Workpiece weight max. (kg)	Cylindr ZA 20	rical sha Z 2	A 25 00	4		Hiç 2	gh prec 0	3 50		800),003				
Size ZA / MT Workpiece weight max. (kg) Concentricity deviation max. (mm)	Cylindr ZA 20 130	rical sha Z 2	A 25 00 0,005	3	.00	Hiç 2 20	gh prec 0	3 50	00	800 0 380),003	2000		3500	
Size ZA / MT Workpiece weight max. (kg) Concentricity deviation max. (mm) Speed max min ⁻¹	Cylindr ZA 20 130	rical sha Z 2	A 25 00 0,005 000	3	.00	Hiç 2 20	gh prec 0	3 50	00	800 0 380),003)0	2000		2600	
Size ZA / MT Workpiece weight max. (kg) Concentricity deviation max. (mm) Speed max min ⁻¹	Cylindr ZA 20 130 7000	rical sha 2 2 5	A 25 00 0,005 000 2012	3	.00	Hiç 2 20	yh prec 0 00	3 50 50		800 0 380	0,003 00 2013	2000 3000		3500 2600)
Size ZA / MT Workpiece weight max. (kg) Concentricity deviation max. (mm) Speed max min ⁻¹ Page	Cylindr ZA 20 130 7000	rical sha Z 2 5 5	A 25 00 0,005 000 2012	3	.00	Hiç 2 20	yh prec 0 00	3 50 50	00 000	800 0 380 2	0,003 00 2013	2000 3000	D Inge Lir	3500 2600)
Size ZA / MT Workpiece weight max. (kg) Concentricity deviation max. (mm) Speed max min ⁻¹ Page PRO & ORANGE LINE	Cylindr ZA 20 130 7000	rical sha Z 2 5 5 5 5 5 5 5 70 2	A 25 00 0,005 2012	4 3	800	6 Hiţ 2 20 70	9h prec 0 00 HVLN Exter	3 50 50	00 000 Centre (800 380 380 2 2	0,003 00 2013	2000 3000 0ra Ora	D nge Lir nge Lir 4	3500 2600 0RAN	
Size ZA / MT Workpiece weight max. (kg) Concentricity deviation max. (mm) Speed max min ⁻¹ Page PRO & ORANGE LINE Size MT	Cylindr ZA 20 130 7000 HVL Pr Extend 1	rical sha Z 2 5 5 5 5 5 5 5 70 2	A 25 00 0,005 2012 2012 re poin 3	4 3 1 1 1 1 1 1 1 1 1 1 1 1 1 1 1 1 1 1	00 800 5	6 Hiţ 2 20 70	h prec 0 00 HVLN Exter 2	3 50 50 S Pro nded c 3	00 000 Centre (800 380 380 2 2 2 2 2 2 2 2 2 2 2 2 2 2 2 2 2 2 2	0,003 00 2013 rofiled 5	2000 3000 0ra 0ra 3	D nge Lir nge Lir nge Lir 1 4 5	3500 2600 0RAN	O IGELINE
Size ZA / MT Workpiece weight max. (kg) Concentricity deviation max. (mm) Speed max min ⁻¹ Page Page PRO & ORANGE LINE Size MT Workpiece weight max. (kg)	Cylindr ZA 20 130 7000 HVL Pr Extend 1 80	rical sha Z 2 2 5 5 5 5 5 5 5 5 5 5 5 5 5 5 5 15 15 15	A 25 00 0,005 2012 2012 re poin 3 400	4 3 1 1 1 1 1 1 1 1 1 1 1 1 1 1 1 1 1 1	5 1200	Hių 2 20 70 70 8 8 8 8 8 8 8 8 8 8 8 8 8 8 8 8	HVLN HVLN Exter 2 100	3 50 50 0 0 0 0 0 0 0 0 0 0 0 0 0 0 0 0	00 000 Centre p 50 0,00	800 380 380 2 2 2 2 2 2 2 2 2 2 2 2 2 2 2 2 2 2 2	0,003 00 2013 rofiled 5	2000 3000 0ra 0ra 3	nge Lir nge Lir 4 50 0	3500 2600 0RAN 0 0 0 0 0 0 0 0 0 0 0 0 0 0 0 0 0 0 0	O IGELINE



Operation guide

0

	1	6							10	Y	C			
HEAVY SPEED	Heavy Extende	ed cent	tre poir	nt			entre po off nut	int	Ext		centre p de insert			
Size MT	4	5		6	4	5		6	2		3	4	5	
Workpiece weight max. (kg)	1000	200	0	3000	1000	2	000	3000	100)	100	250	2	50
Concentricity deviation max. (mm)		0,0	005				0,005				C),01		
Speed max min ⁻¹	7000	600	0	4800	7000	6	000	4800	120	000	12000	9000) 9	000
Page		20	017				2018				2	2019		
SLIM	Slim Standar	d desi	gn			Slim Extended centre point					Slim Extend profiled		tre poir	nt,
Size MT	2	3	4	5	6	2	3	4	5	6	2	3	4	5
Workpiece weight max. (kg)	200 4	400	800	1600	3500	170	340	700	1400	3000	50	100	150	180
Concentricity deviation max. (mm)	(),005		0,01	0,02		0,008		0,01	0,02		0,008		0,01
Speed max min ⁻¹	7000	7000	6300	4300	3000	7000	7000	6300	4300	3000	7000	7000	6300	4300
Page			2020					2021				20)22	
	Ø	N.C			S	2 C			D	Y	5		1	4

CONTROL FLEX		AC Control Standard design				. Contro ded cen		t	A Flex Interch		ole inser	ts		
Size MT	3	4	5	6	3	4	5	6	2	3	3	4	5	6
Workpiece weight max. (kg)	400	800	1600	3200	260	550	1100	2500	40	130	150	250	650	900
Concentricity deviation max. (mm)		0,01		0,015		0,01		0,015			0,01			0,015
Speed max min ⁻¹	4000	3500	2500	1800	4000	3500	2500	1800	7000	6300	5000	3800	3000	2600
Page		20)23			20	24				20	25		

Operation guide



O

	-							
MZK	Revolving ce Pointed	entering tape	rs					
Size MT	2	3		4		5	6	
Workpiece weight max. (kg)	200	400		800		1600	2500	
Concentricity deviation max. (mm)	0,01				0,0	08		
Speed max min ⁻¹	6000	600	0	4000		4000	2500	
Page				20)30			
	N		Ħ					
MZK	Revolving ce Cone trunca	entering taper ted, 60 °	rs					
MZK Size MT			rs 3	3	4	4	5	
	Cone trunca	ted, 60 °		3 600	4 400	4 800	5 800	
Size MT	Cone trunca 2 200	ted, 60 °	3		400			

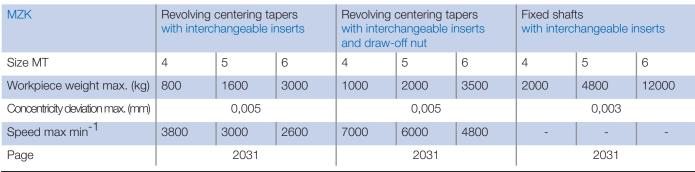
Page



MZK		evolving centering tapers one truncated, 75 °										
Size MT	2	3	3	4	4	4	5	5	5	6	6	6
Workpiece weight max. (kg)	300	400	600	400	800	1200	800	1600	2000	1600	2000	4000
Concentricity deviation max. (mm)			0,008			0,01	0,008		0,	01		0,015
Speed max min ⁻¹	5000	5000	4000	5000	4000	2800	4000	2800	2200	2800	2200	1200
Page		2030										



2030





Operation guide





FZS	Solid centre With full car				Solid centre Full point, ca		and regrinding	g line
Size MT	2	3	4	5	2	3	4	5
Concentricity deviation max. (mm)		0,0	005			0,0	005	
Page		20)34			20)34	



FZS	Solid centres Full point						
Size MT	0	1	2	3	4	5	6
Concentricity deviation max. (mm)				0,005			
Page				2034			





FZS	Solid centre Full point, d	s raw-off nut ar	nd SW		Solid centres Full point, draw-off nut, SW and extended point					
Size MT	3	4	5	6	3 4 5 6					
Concentricity deviation max. (mm)		0,0	005		0,005					
Page		20	35		2035					



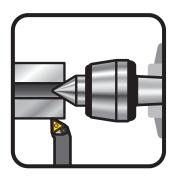


FZS	Solid centre Half point w	s ith carbide ins	sert		Solid centres Half point				
Size MT	2	3	4	5	2	3	4	5	
Concentricity deviation max. (mm)		0,0	005		0,01				
Page		20	35		2035				

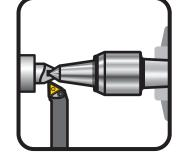
Solid centres in high precision design on request.



THE RIGHT LIVE CENTRE FOR EVERY APPLICATION



For small and large centres



For cramped work area



For lower-lying centres



For large boreholes

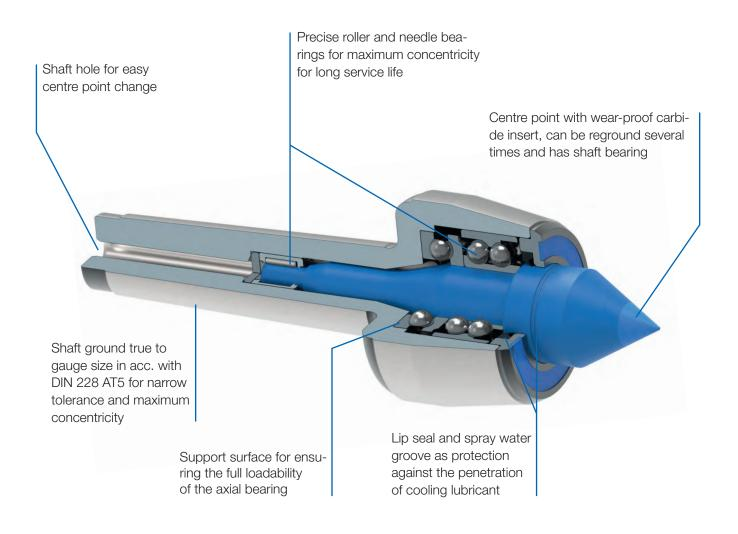


LIVE CENTRES

The requirement for high cutting capacities and high working precision demands an additional support by a revolving live centre for many workpieces due to their shape and length. Thanks to their precision bearings, RÖHM live centres offer optimal force absorption and a maximum concentricity deviation of up to 0.003 mm. The centre points are maintenance-free thanks to the lifetime lubrication.

ADVANTAGES AT A GLANCE

- $\odot\,$ Maximum concentricity and optimal force absorption thanks to proven precision bearings
- ⊙ Special lubrication for long service life and little required maintenance
- $\ensuremath{\boxdot}$ Minimum interference contour thanks to slender housing shape



Pro - carbide insert



APPLICATION

For counter-clamping workpieces on turning and grinding machines.

TYPE

Centre point with wear-proof carbide insert.

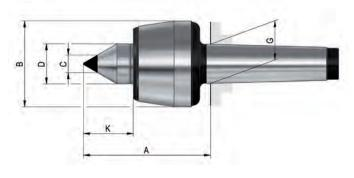
CUSTOMER BENEFITS

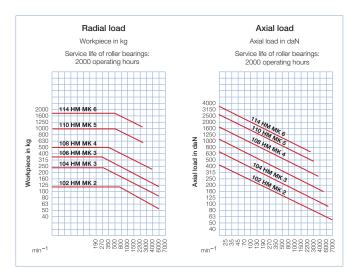
- Maximum service life and wear resistance thanks to carbide insert
 High concentricity and stability thanks to 3-fold bearing
 Maximum concentricity deviation of 0.005 mm for maximum precision

TECHNICAL FEATURES

Body hardened and ground Tip angle 60°







A06

HM Pro with carbide insert, body hardened and ground - tip angle 60°

Item no.	032140	090089	237413	093306	221016	221017
Mount MT	2	3	3	4	5	6
Size	102	104	106	108	110	114
Amm	65	70,5	79,5	102,5	129	152
Bmm	43	48,5	58,5	68,5	88,5	102,5
C mm	11	11	14	14	18	18
D mm	20	22	25	32	40	50
G mm	17,78	23,825	23,825	31,267	44,399	63,348
Kmm	24	27	30,5	40	49,5	57
Weight approx. g	600	900	1300	2300	4700	10000
Workpiece weight max. kg	120	240	360	500	1000	1800
Concentricity deviation max. mm	0,005	0,005	0,005	0,005	0,005	0,01
Speed max. min-1	7000	6300	5000	3800	3000	2600
Spare live centres	1241742	1241743	1241744	1241745	1241746	1241747

www.eshop.roehm.biz

Live centres



Pro - carbide insert



APPLICATION

For counter-clamping workpieces on turning and grinding machines.

TYPE

Centre point with wear-proof carbide insert. With draw-off nut.

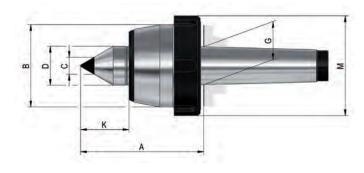
CUSTOMER BENEFITS

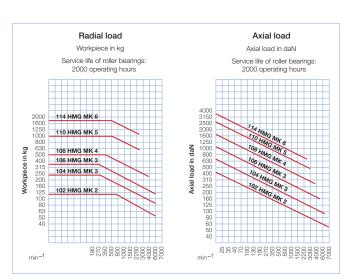
- Maximum service life and wear resistance thanks to carbide insert
 High concentricity and stability thanks to 3-fold bearing
 Maximum concentricity deviation of 0.005 mm for maximum precision

TECHNICAL FEATURES

Body hardened and ground Tip angle 60°







221026

Item no.	221021	221022	221023	221024	221025
Mount MT	2	3	3	4	5
Size	102	104	106	108	110
A mm	65	70,5	79,5	102,5	129
B mm	45	50	60	70	90
C mm	11	11	14	14	18
D mm	20	22	25	32	40

C mm	11	11	14	14	18	18
D mm	20	22	25	32	40	50
G mm	17,78	23,825	23,825	31,265	44,399	63,348
K mm	24	27	30,5	40	49,5	57
M mm	56	62	74	82	105	120
Weight approx. g	600	1000	1400	2400	5200	10500
Workpiece weight max. kg	120	240	360	500	1000	1800
Concentricity deviation max. mm	0,005	0,005	0,005	0,005	0,005	0,01
Speed max. min ⁻¹	7000	6300	5000	3800	3000	2600
Spare live centres	1241742	1241743	1241744	1241745	1241746	1241747



Pro - standard design



APPLICATION

For counter-clamping workpieces on turning and grinding machines.

TYPE

All-round live centre in classical design for nearly any standard clamping situation.

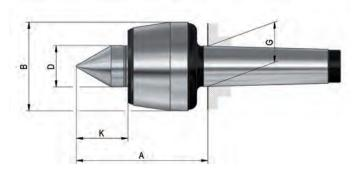
CUSTOMER BENEFITS

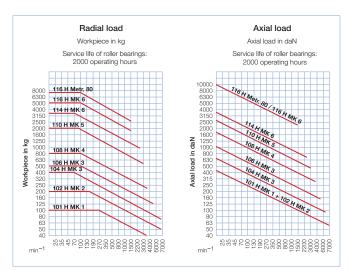
- Proven 3-fold bearing for high axial and radial load
 Lifetime lubrication for minimum required maintenance
 Maximum concentricity deviation of 0.005 mm for maximum precision

TECHNICAL FEATURES

Body hardened and ground (MT 1 - Metr. 80) Tip angle 60°







A06

H Pro, body hardened and ground - tip angle 60°

Item no.	043400	043115	042315	042776	042175	042843	043532	093439	093440
Manual MT	4	0	0	0	4	5	0	0	Mate 00
Mount MT	1	2	3	3	4	5	6	6	Metr. 80
Size	101	102	104	106	108	110	114	116	116
A mm	60,5	65	70,5	79,5	102,5	129	152	196	196
Bmm	34,5	43	48,5	58,5	68,5	88,5	102,5	138,5	138,5
D mm	15	20	22	25	32	40	50	60	60
G mm	12,065	17,78	23,825	23,825	31,267	44,399	63,348	63,348	80
Kmm	17	24	27	30,5	40	49,5	57	66	66
Weight approx. g	400	500	800	1300	2300	4700	10200	17800	23000
Workpiece weight max. kg	100	200	400	500	800	2000	3500	5000	7500
Concentricity deviation max. mm	0,005	0,005	0,005	0,005	0,005	0,005	0,008	0,01	0,015
Speed max. min ⁻¹	7000	7000	6300	5000	3800	3000	2600	1500	1500
Spare live centres	1241726	1241725	1241724	1241723	1241722	1241721	1241728	1241729	1241730

¹⁾ Body only ground not hardened



Pro - standard design



APPLICATION

For counter-clamping workpieces on turning and grinding machines.

TYPE

All-round live centre in classical design for nearly any standard clamping situation. With draw-off nut.

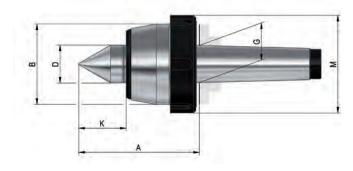
CUSTOMER BENEFITS

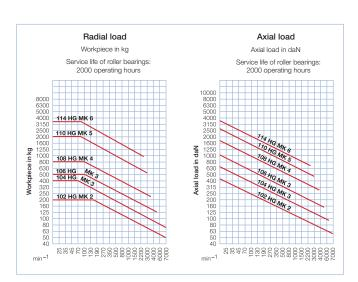
- Proven 3-fold bearing for high axial and radial load Lifetime lubrication for minimum required maintenance
- ھ ج ھ Maximum concentricity deviation of 0.005 mm for maximum precision

TECHNICAL FEATURES

Body hardened and ground (MT 2 - 6) Tip angle 60°







A06

HG Pro with draw-off nut, body hardened and ground - tip angle 60°

Item no.	221018	221019	205036	207148	074390	221020
Mount MT	2	3	3	4	5	6
Size	102	104	106	108	110	114
A mm	65	70,5	79,5	102,5	129	152
B mm	45	50	60	70	90	105
D mm	20	22	25	32	40	50
Gmm	17,78	23,825	23,825	31,267	44,399	63,348
K mm	24	27	30,5	40	49,5	57
M mm	56	62	74	82	105	120
Weight approx. g	600	1000	1400	2400	5200	10500
Workpiece weight max. kg	200	400	500	800	2000	3500
Concentricity deviation max. mm	0,005	0,005	0,005	0,005	0,005	0,008
Speed max. min-1	7000	6300	5000	3800	3000	2600
Spare live centres	1241725	1241724	1241723	1241722	1241721	1241728

Version with extended centre point on request

Pro - cylindrical shank



APPLICATION

For counter-clamping of workpieces on turning and grinding machines using lathe chucks, collet chucks and tool take-ups. Take-up for tool magazine / turret.

TYPE

All-round live centre with cylinder shaft.

CUSTOMER BENEFITS

- (ب ال
- Proven 3-fold bearing for high axial and radial load Lifetime lubrication for minimum required maintenance Maximum concentricity deviation of 0.005 mm for maximum precision

TECHNICAL FEATURES

- Body hardened and ground Tip angle 60°

Note:

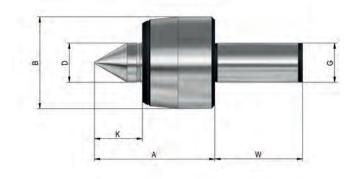
Live centres with cylindrical shank and with clamping surface on request

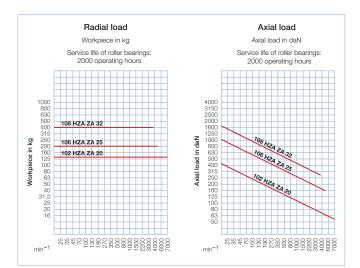


Live centres

-

ўНП





A06 HZA Pro with ${\bf cylindrical \ shank,\ body\ hardened\ and\ ground\ - \ tip\ angle\ 60^\circ}$

Item no.	1316054	1316055	1316056
Mount MT	ZA20	ZA25	ZA32
Size	102	106	108
A mm	58	76,8	93,1
Bmm	43	48,5	68,5
D mm	20	25	32
G mm	20 h6	25 h6	32 h6
Kmm	24	30,5	40
W mm	50	56	60
Weight approx. g	414	891	1474
Workpiece weight max. kg	130	200	400
Concentricity deviation max. mm	0,005	0,005	0,005
Speed max. min ⁻¹	7000	5000	3800
Spare live centres	1241725	1241723	1241722



Pro - high precision design



APPLICATION

For counter-clamping workpieces on turning and grinding machines for highest demands.

TYPE

High precision design.

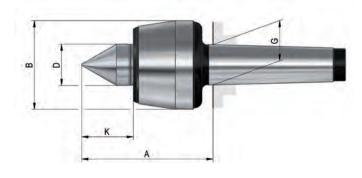
CUSTOMER BENEFITS

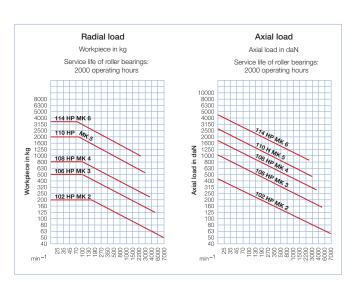
- Maximum concentricity deviation of **0.003 mm** for maximum precision Lifetime lubrication for minimum required maintenance Proven 3-fold bearing for high axial and radial load
- ھ ج ھ

TECHNICAL FEATURES

Body hardened and ground Tip angle 60°







A06

HP Pro precision version, body hardened and ground - tip angle 60°

Item no.	082392	318227	082394	082395	1263871
Mount MT	2	3	4	5	6
Size	102	106	108	110	114
A mm	65	82	102,5	129	151,6
B mm	43	55	68,5	88,5	102,5
D mm	20	25	32	40	50
Gmm	17,78	23,825	31,267	44,399	63,348
Kmm	24	30,5	40	49,5	56,9
Weight approx. g	500	1300	2300	4700	8761
Workpiece weight max. kg	200	500	800	2000	3500
Concentricity deviation max. mm	0,003	0,003	0,003	0,003	0,003
Speed max. min ⁻¹	7000	5000	3800	3000	2600
Spare live centres	1241725	1243613	1241722	1241721	1241728



Pro - extended centre point



APPLICATION

For counter-clamping workpieces on turning and grinding machines. Especially suited for cramped work area between centre point and workpiece.

TYPE

All-round live centre with extended centre point.

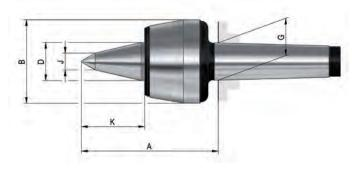
CUSTOMER BENEFITS

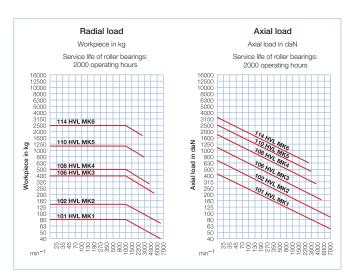
- Enlarged work area and better workpiece accessibility thanks to extended centre point
- High concentricity and stability thanks to 3-fold bearing
 Maximum concentricity deviation of 0.005 mm for maximum precision

TECHNICAL FEATURES

Body hardened and ground Tip angle 60°







A06

HVL Pro with extended centre point, body hardened and ground - tip angle 60°

Item no.	058668	058669	058670	058671	058672	058673
Mount MT	1	2	3	4	5	6
Size	101	102	106	108	110	114
A mm	70,5	75	95,5	114,5	143,5	172,5
B mm	34,5	43	58,5	68,5	88,5	102,5
D mm	15	20	25	32	40	50
G mm	12,065	17,78	23,825	31,267	44,399	63,348
Kmm	27	34	47	53	64	78
J mm	9	10	12	14	16	18
Weight approx. g	400	500	1300	2300	4800	10200
Workpiece weight max. kg	80	140	400	500	1200	2500
Concentricity deviation max. mm	0,01	0,005	0,005	0,005	0,005	0,01
Speed max. min-1	7000	7000	5000	3800	3000	2600
Spare live centres	1241731	1241732	1241733	1241734	1241735	1241736

Version with draw-off nut on request



Pro - profiled, extended centre point



APPLICATION

For counter-clamping workpieces on turning and grinding machines. Especially suited for cramped work area between centre point and workpiece as well as low-lying workpiece centres.

TYPE

All-round live centre with profiled and extended centre point.

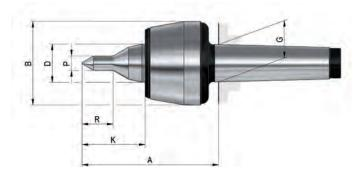
CUSTOMER BENEFITS

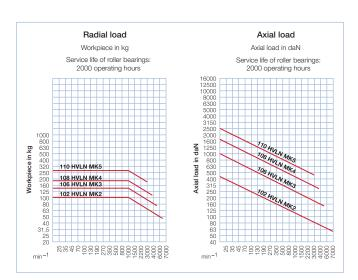
- Enlarged work area and better workpiece accessibility thanks to profiled ۲
- And extended centre point High concentricity and stability thanks to 3-fold bearing Maximum concentricity deviation of 0.005 mm for maximum precision (ک اھ

TECHNICAL FEATURES

Body hardened and ground Tip angle 60°







A06 HVLN Pro with **profiled, extended centre point,** body hardened and ground - tip angle 60°

Item no.	1241689	1241691	1241693	1241694
Mount MT	2	3	4	5
Size	102	106	108	110
A mm	75	95,5	114,5	143,5
Bmm	43	58,5	68,5	88,5
D mm	20	25	32	40
G mm	17,78	23,825	31,267	44,399
Kmm	34	47	53	64
P mm	8	10	12	14
Rmm	16	20	26	30
Workpiece weight max. kg	100	150	180	280
Concentricity deviation max. mm	0,005	0,005	0,005	0,005
Speed max. min ⁻¹	7000	5000	3800	3000
Weight approx. g	320	460	1000	2600
Spare live centres	1243677	1243678	1243679	1243680

Version with draw-off nut on request



Orange Line





APPLICATION

For counter-clamping workpieces on turning and grinding machines.

TYPE

All-round live centre in classical design for all basic requirements for turning machining.

CUSTOMER BENEFITS

- Centre point through-hardened and therefore can be reground as desired Lifetime lubrication for minimum required maintenance)))
- Good price/performance ratio

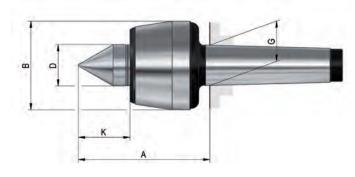
TECHNICAL FEATURES

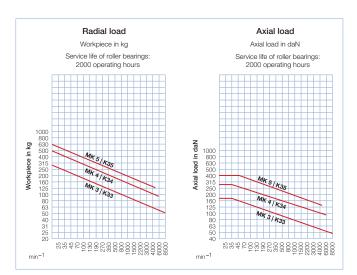
Body ground Tip angle 60°

-

Note: For higher rotation Speed at reduced lateral load







A06

Orange Line, body only ground- tip angle 60°

Item no.	1267217	1267218	1267219
Mount MT	3	4	5
Size	K33	K34	K35
A mm	82,5	101,5	128
Bmm	55	68,5	88,5
D mm	25	32	40
G mm	23,825	31,267	44,399
Kmm	30	40	49,5
Weight approx. g	1000	1800	4300
Workpiece weight max. kg	300	500	630
Concentricity deviation max. mm	0,005	0,005	0,005
Speed max. min-1	8500	6000	4500
Spare live centres	1243613	1241722	1241721



Heavy - extended centre point



APPLICATION

For counter-clamping especially heavy workpieces on turning and grinding machines. Especially suitable for use on NC-machines.

TYPE

Universal version with extended centre point for heavy workpieces.

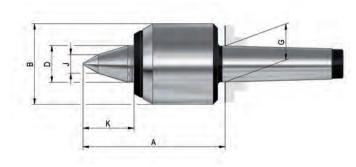
CUSTOMER BENEFITS

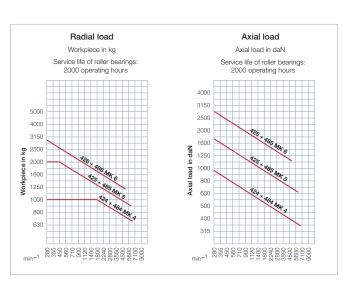
- Robust 4-fold precision bearing for high speeds as well as high axial and ۲
- Reliable and safe clamping of heavy workpieces Maximum concentricity deviation of 0.005 mm for maximum precision (ج الح

TECHNICAL FEATURES

Body hardened and ground Tip angle 60°







A06

Heavy especially for high load at high speeds, body hardened and ground - tip angle 60°

Item no.	303598	303599	301696
Mount MT	4	5	6
Size	424	425	426
A mm	122	150	180
Bmm	70	95	120
D mm	32	42	58
G mm	31,267	44,399	63,348
J mm	16	20	26
Kmm	44,5	59,5	76
Weight approx. g	2600	5500	11500
Workpiece weight max. kg	1000	2000	3000
Concentricity deviation max. mm	0,005	0,005	0,005
Speed max. min ⁻¹	7000	6000	4800
Spare live centres	1241762	1241763	1241764

Heavy - extended centre point



APPLICATION

For counter-clamping especially heavy workpieces on turning and grinding machines. Especially suitable for use on NC-machines.

TYPE

Universal version with extended centre point for heavy workpieces. With draw-off nut.

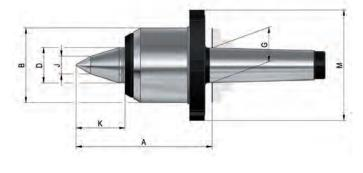
CUSTOMER BENEFITS

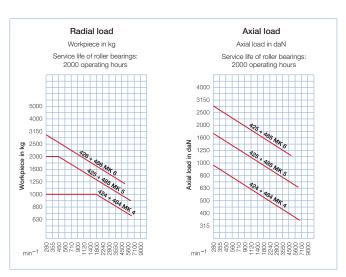
- ۲
- ۲
- Robust 4-fold precision bearing for high speeds as well as high axial and radial loads Reliable and safe clamping of heavy workpieces Maximum concentricity deviation of 0.005 mm for maximum precision ð

TECHNICAL FEATURES

Body hardened and ground Tip angle 60°







A06

Heavy with draw-off nut, especially for high load at high speeds, body hardened and ground - tip angle 60°

Item no.	304521	304522	304523
Mount MT	4	5	6
Size	484	485	486
A mm	122	150	180
Bmm	70	95	120
D mm	32	42	58
G mm	31,267	44,399	63,348
J mm	16	20	26
Kmm	44,5	59,5	76
M mm	100	125	155
Weight approx. g	2800	5400	12300
Workpiece weight max. kg	1000	2000	3000
Concentricity deviation max. mm	0,005	0,005	0,005
Speed max. min-1	7000	6000	4800
Spare live centres	1241762	1241763	1241764

ROHM



Speed - extended centre point



APPLICATION

For counter-clamping workpieces on turning and grinding machines. Especially suitable for complex machining at high speeds.

TYPE

Special design for very high speeds with extended centre point and wear-resistant carbide insert.

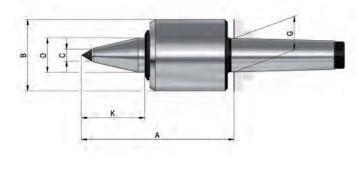
CUSTOMER BENEFITS

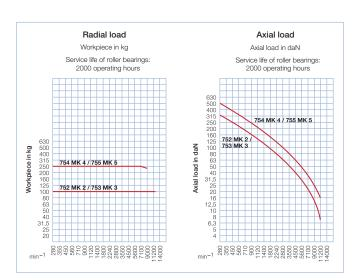
- Maximum rigidity for high speeds up to 12000 rpm thanks to compact design Enlarged work area and better workpiece accessibility thanks to extended centre point Maximum concentricity deviation of 0.01 mm for maximum precision و ک
- •

TECHNICAL FEATURES

Body hardened and ground Tip angle 60°







A06

Speed extended NC-centre point with carbide insert, for high speed, body hardened and ground - tip angle 60°

Item no.	772389	772390	772391	772392
Mount MT	2	3	4	5
Size	752	753	754	755
A mm	99	99	141	141
Bmm	45	45	66	66
C mm	7	7	11	11
D mm	20	20	32	32
G mm	17,78	23,825	31,267	44,399
Kmm	40	40	63	63
Weight approx. g	1200	1600	2600	5000
Workpiece weight max. kg	100	100	250	250
Concentricity deviation max. mm	0,01	0,01	0,01	0,01
Speed max. min ⁻¹	12000	12000	9000	9000
Spare live centres	790267	790267	790291	790291



Slim - standard design



APPLICATION

For counter-clamping workpieces on turning and grinding machines. Especially suited for cramped work area between centre point and workpiece.

TYPE

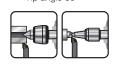
Compact design with minimum casing diameter.

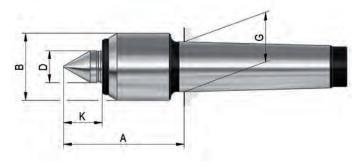
CUSTOMER BENEFITS

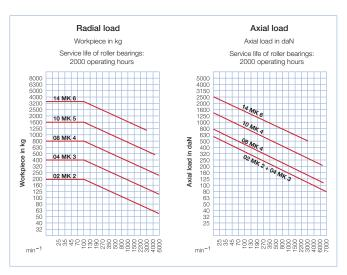
- Enlarged work area and better workpiece accessibility thanks to narrow casing diameter
 Maximum rigidity at high speeds thanks to compact design
 Maximum concentricity deviation of 0.005 mm for maximum precision

TECHNICAL FEATURES

Body hardened and ground Tip angle 60°







A06

Slim with small casing diameter, body hardened and ground - tip angle 60°

Item no.	005336	005429	005469	005490	005547
Mount MT	2	3	4	5	6
Size	02	04	08	10	14
Amm	62	62	75,5	106	143
Bmm	32	34	42	58	80
D mm	15	15	20	30	42
G mm	17,78	23,825	31,267	44,399	63,348
Kmm	19,5	19,5	24,5	37	49,5
Weight approx. g	300	400	1000	2600	7100
Workpiece weight max. kg	200	400	800	1600	3500
Concentricity deviation max. mm	0,005	0,005	0,005	0,01	0,02
Speed max. min-1	7000	7000	6300	4300	3000
Spare live centres	1241748	1241749	1241750	1241751	1241752



Slim - extended centre point



APPLICATION

For counter-clamping workpieces on turning and grinding machines. Especially suited for cramped work area between centre point and workpiece as well as low-lying workpiece centres.

TYPE

Compact design with minimum casing diameter. With extended centre point.

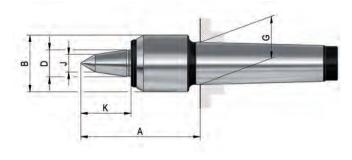
CUSTOMER BENEFITS

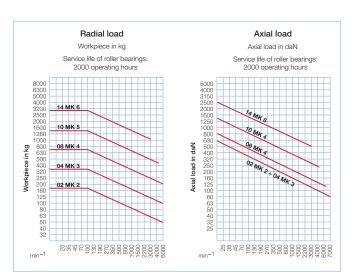
- Enlarged work area and better workpiece accessibility thanks to narrow casing diameter and extended centre point Maximum rigidity at high speeds thanks to compact design Maximum concentricity deviation of 0.008 mm for maximum precision €
- ŏ

TECHNICAL FEATURES

Body hardened and ground Tip angle 60°







A06

Slim with small casing diameter and extended centre point, body hardened and ground - tip angle 60°

Item no.	362080	362081	362082	362083	362084
Mount MT	2	3	4	5	6
Size	02	04	08	10	14
A mm	73	74	88,5	119	164
B mm	32	34	42	58	80
D mm	15	15	20	30	42
G mm	17,78	23,825	31,267	44,399	63,348
Kmm	29,5	32	37,5	51,5	70,5
J mm	10	11	13	14	18
Weight approx. g	320	460	1000	2600	7100
Workpiece weight max. kg	170	340	700	1400	3000
Concentricity deviation max. mm	0,008	0,008	0,008	0,01	0,02
Speed max. min ⁻¹	7000	7000	6300	4300	3000
Spare live centres	1241753	1241754	1241755	1241756	1241757



Live centres

Slim - profiled, extended centre point



APPLICATION

For counter-clamping workpieces on turning and grinding machines. Especially suited for cramped work area between centre point and workpiece.

TYPE

Compact design with minimum casing diameter. With extended and profiled centre point.

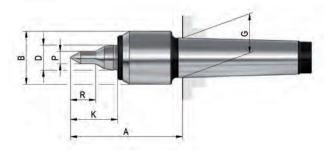
CUSTOMER BENEFITS

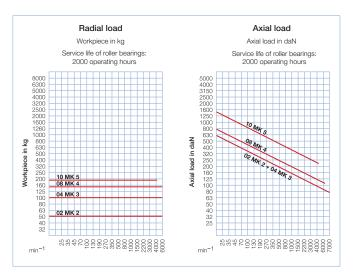
- Enlarged work area and better workpiece accessibility thanks to narrow casing €
- diameter and extended and profiled centre point Maximum rigidity at high speeds thanks to compact design Maximum concentricity deviation of 0.008 mm for maximum precision Э

TECHNICAL FEATURES

Body hardened and ground Tip angle 60°







A06

Slim with small casing diameter and profiled and extended centre point, body hardened and ground - tip angle 60°

Item no.	1241695	1243505	1243507	1243509
Mount MT	2	3	4	5
Size	02	04	08	10
A mm	73	74	88,5	119
Bmm	32	34	42	58
D mm	15	15	20	30
G mm	17,78	23,825	31,267	44,399
Kmm	29,5	32	37,5	51,5
P mm	6	8	10	12
R mm	12	16	20	26
Workpiece weight max. kg	50	100	150	180
Concentricity deviation max. mm	0,008	0,008	0,008	0,01
Speed max. min-1	7000	7000	6300	4300
Weight approx. g	320	460	1000	2600
Spare live centres	1241758	1241759	1241760	1241761

Live centres



Control - standard design



APPLICATION

For counter-clamping workpieces on turning and grinding machines. Optimally suited as counter-centre for face drivers.

TYPE

With pressure display and length compensation.

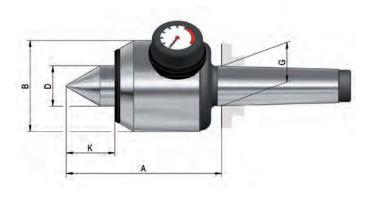
CUSTOMER BENEFITS

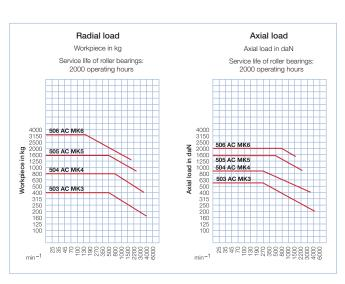
- Fast adjustment and check of axial load by means of pressure display Resilient centre point for safe, deformation-free workpiece clamping Maximum concentricity deviation of 0.01 mm for maximum precision)))

TECHNICAL FEATURES

Body hardened and ground Tip angle 60°







A06

AC Control with pressure display and length compensation as counter-centre for face drivers, body hardened and ground - tip angle 60°

Item no.	060798	060874	060906	060915
Mount MT	3	4	5	6
Size	503	504	505	506
A mm	105	123,5	160,5	202
Bmm	64	72	95	120
D mm	25	32	40	52
G mm	23,825	31,267	44,399	63,348
Kmm	31	38,5	49	59
Weight approx. g	2100	3500	8300	17000
Spring way max. mm1)	1,6	2	1,8	2,7
Axial load max. N	5500	9000	15000	20000
Workpiece weight max. kg	400	800	1600	3200
Concentricity deviation max. mm	0,01	0,01	0,01	0,015
Speed max. min ⁻¹	4000	3500	2500	1800
Spare live centres	009192	009205	009325	009413
1) At many avial load				

¹⁾ At max. axial load

Control - extended centre point



APPLICATION

For counter-clamping workpieces on turning and grinding machines. Especially suited as counter-centre for face drivers as well as for cramped work area between centre point and workpiece.

TYPE

With pressure display, length compensation and extended centre point.

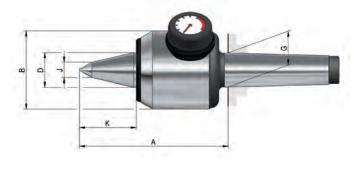
CUSTOMER BENEFITS

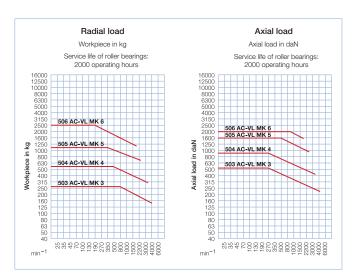
- ۍ ا Fast adjustment and check of axial load by means of pressure display
- Enlarged work area and better workpiece accessibility thanks to extended centre point
- Resilient centre point for safe, deformation-free workpiece clamping Maximum concentricity deviation of 0.01 mm for maximum precision ۲
- ð

TECHNICAL FEATURES

Body hardened and ground Tip angle 60°







A06

AC-VL Control with pressure display, length compensation and extended centre point as counter-centre for face drivers, body hardened and ground - tip angle 60°

Item no.	079920	079921	079922	079923
Mount MT	3	4	5	6
Size	503	504	505	506
A mm	120	137,5	177,5	223
Bmm	64	72	95	120
D mm	25	32	40	52
G mm	23,825	31,267	44,399	63,348
Kmm	45,5	52,5	66	80
J mm	11	14	15	24
Weight approx. g	2200	3600	8400	17500
Spring way max. mm ¹⁾	1,6	2	1,8	2,7
Axial load max. N	5500	9000	15000	20000
Workpiece weight max. kg	260	550	1100	2500
Concentricity deviation max. mm	0,01	0,01	0,01	0,015
Speed max. min-1	4000	3500	2500	1800
Spare live centres	079924	079925	079926	079927

1) At max, axial load



Flex - interchangeable inserts



APPLICATION

For counter-clamping workpieces on turning and grinding machines.

TYPE

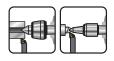
With interchangeable inserts made of wear-resistant tool steel for maximum flexibility.

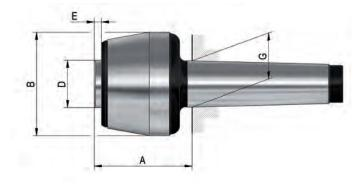
CUSTOMER BENEFITS

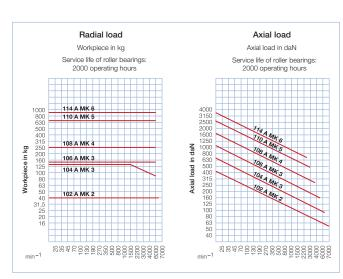
Wide range of applications thanks to interchangeable inserts
 Quick change of interchangeable inserts

TECHNICAL FEATURES

Body hardened and ground
Inserts through-hardened and ground







A06

A Flex for interchangeable inserts, body hardened and ground

Item no.	061030	061031	061032	061038	061039	061040
Mount MT	2	3	3	4	5	6
Size	102	104	106	108	110	114
A mm	45	48	55	67	85	101
Bmm	43	48,5	58,5	68,5	88,5	102,5
D mm	20	22	25	32	40	50
Emm	4	4	5,5	5	6	6
G mm	17,78	23,825	23,825	31,267	44,399	63,348
Concentricity deviation max. mm	0,01	0,01	0,01	0,01	0,01	0,015
Speed max. min-1	7000	6300	5000	3800	3000	2600
Workpiece weight max. kg	40	130	150	250	650	900
Weight without inserts	440	750	1100	1900	4400	8600
Weight g	900	1700	2200	3700	8000	-
Spare live spindle	009836	009838	009843	009870	009872	009874

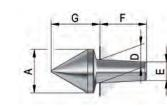
Version with draw-off nut on request

Concentricity deviation measured at internal cone



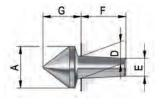
Interchangeable inserts

A06 Interchangeable inserts **60**°



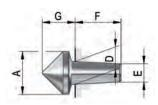
Item no.	Size	A mm	D mm	Emm	Fmm	Gmm
070725	102	16	7	5,2	18	20
070728	104	20	12	9,6	24	24
070731	106	24	12	9,6	24	27,5
070734	108	28	15	12	30	31,5
070737	110	38	22	18,5	35	43
070740	114	50	28	24	40	54

A06 Interchangeable inserts **75°**



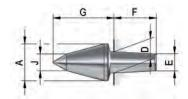
Item no.	Size	A mm	D mm	Emm	Fmm	Gmm
070726	102	16	7	5,2	18	17
070729	104	20	12	9,6	24	19,5
070732	106	24	12	9,6	24	22,5
070735	108	28	15	12	30	25,5
070738	110	38	22	18,5	35	35
070741	114	50	28	24	40	44

A06 Interchangeable inserts **90°**



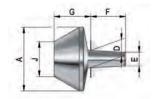
Item no.	Size	A mm	D mm	Emm	Fmm	Gmm
070727	102	16	7	5,2	18	14,5
070730	104	20	12	9,6	24	16,5
070733	106	24	12	9,6	24	19
070736	108	28	15	12	30	21,5
070739	110	38	22	18,5	35	29
070742	114	50	28	24	40	36

A06 Interchangeable inserts 60° VL



Item no.	Size	A mm	D mm	Emm	Fmm	G mm	J mm
070719	102	14	7	5,2	18	25	6
070720	104; 106	18	12	9,6	24	30	8
070721	108	26	15	12	30	43	12
070722	110	32	22	18,5	35	55	13
070723	114	42	28	24	40	70	18,5

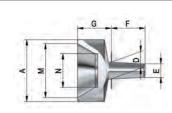
A06 Interchangeable inserts for tubular workpieces 60°



Item no.	Size	A mm	D mm	Emm	Fmm	G mm	J mm
070700	102	25	7	5,2	18	21	10
070701	104	35	12	9,6	24	26	15
070702	106	45	12	9,6	24	27	25
070703	108	55	15	12	30	31,5	30
070704	110	70	22	18,5	35	39	40
070705	114	100	28	24	40	52	55

Interchangeable inserts

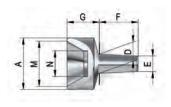
A06 Interchangeable inserts **A** for centerless workpieces **60°**



Item no.	Size	A mm	D mm	Emm	Fmm	G mm	M mm	N mm
070707	102	25	7	5,2	18	18	20	10
070708	104	35	12	9,6	24	24	30	15
070709	106	45	12	9,6	24	25	40	25
070710	108	55	15	12	30	30	48	30
070711	110	70	22	18,5	35	39	63	40
070712	114	100	28	24	40	52	90	55

A06

Interchangeable inserts B for centerless workpieces 60°



Item no.	Size	A mm	D mm	Emm	Fmm	G mm	M mm	N mm
228620	102	16	7	5,2	18	12	12	6
228621	106	22	12	9,6	24	16	18	10
228622	108	40	15	12	30	25	35	20
308632	110	52	22	18,5	35	30	45	30

A06 Extractor



Item no.	For size
061707	102
061708	104/106/108
061709	110/114

A14 Mounting sleeve for clamping the live centre in the lathe chuck



Item no.	MT inside	A mm	Bmm	C mm	D mm	G mm
085033	3	32	39	32	40	23,825
085034	4	40	47	42	50	31,267
085035	5	55	62	52	60	44,399
085036	6	75	83	62	70	63,448



Flex - interchangeable inserts



APPLICATION

For counter-clamping workpieces on turning and grinding machines. Especially for individual production of various workpieces through different inserts.

TYPE

With interchangeable inserts made of wear-resistant tool steel for maximum flexibility. Assortment with different inserts.

CUSTOMER BENEFITS

Wide range of applications thanks to interchangeable inserts
 Quick change of interchangeable inserts

TECHNICAL FEATURES

- Body hardened and ground Inserts through-hardened and ground

- Delivery includes: 1 basic body for interchangeable inserts 1 extractor for disassembly 1 insert 60°, 75°, 90°, 60°VL Insert for tubular workpieces 60° 2 inserts for centerless workpieces 60° Inclusive wooden case

A06

Complete with all inserts in a sturdy wooden case

Item no.	061702	061703	061704	061705	061706
Mount MT	2	3	3	4	5
Size	102	104	106	108	110
Workpiece weight max. kg	40	130	150	250	650
Weight g	900	1700	2200	3700	8000

Version with draw-off nut on request



REVOLVING CENTERING TAPER

For counter-clamping workpieces with large boreholes, (e.g. pipes) on turning and grinding machines, in one set-up. The centre point of the revolving centering taper from RÖHM is hardened and ground for maximum wear resistance.

REVOLVING CENTERING TAPER



Large clamping range for a wide range of boreholes and centres
Robust precision bearing for high axial and radial loads

REVOLVING CENTERING TAPER WITH INTERCHANGEABLE INSERTS









Maximum flexibility thanks to use of exchangeable centering taper attachments
 Quick change of centering taper attachment in case of wear



evolving centering per MZK



APPLICATION

For counter-clamping workpieces with large boreholes, such as pipes on lathes and grinding machines.

TYPE

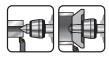
Revolving centering taper in pointed version or cone truncated version.

CUSTOMER BENEFITS


Large clamping range for a wide range of boreholes and centres
 Proven 3-fold bearing for high axial and radial load

TECHNICAL FEATURES

Body hardened and ground




Revolving centering taper, pointed, as revolving centre for tubular workpieces as well as centre for machining standard workpieces



Item no.	Size	Mount MT	A mm	B mm	G mm	Workpiece weight max. kg	Concentrici- ty deviation max. mm	Speed max. min ⁻¹	Weight g
010613	272	2	61	42	17,78	200	0,01	6000	400
010635	273	3	79	56	23,825	400	0,008	6000	1100
010638	274	4	100	64	31,267	800	0,008	4000	1600
010642	275	5	115,5	78	44,399	1600	0,008	4000	3600
306396	276	6	153	105	63,348	2500	0,008	2500	10000

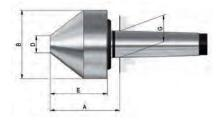
A06

Revolving centering taper, cone truncated, 60°



Item no.	Size	Mount MT	A mm	Bmm	D mm	Emm	G mm	Work- piece weight max. kg	Concen- tricity deviation max. mm	Speed max. min ⁻¹	Weight g
301616	171a	2	65	50	20	52	17,78	200	0,008	6000	1200
301556	172	2	77	80	30	64	17,78	300	0,008	5000	2000
301557	172a	3	77	80	30	64	23,825	400	0,008	5000	2200
221605	173	3	96,5	120	30	83	23,825	600	0,008	4000	4200
301558	172b	4	78,5	80	30	64	31,267	400	0,008	5000	2300
044023	173a	4	98	120	30	83	31,267	800	0,008	4000	4500
090483	173b	5	99	120	30	83	44,399	800	0,008	4000	5300

A06 Revolving centering taper, cone truncated, 75°



Item no.	Size	Mount MT	A mm	B mm	D mm	Emm	G mm	Work- piece weight max. kg	Concen- tricity deviation max. mm	Speed max. min ⁻¹	Weight g
301559	172	2	80	80	20	67	17,78	300	0,008	5000	2000
301560	172a	3	80	80	20	67	23,825	400	0,008	5000	2000
062211	173	3	85,5	120	30	72	23,825	600	0,008	4000	4200
301561	172b	4	81,5	80	20	67	31,267	400	0,008	5000	2400
062224	173a	4	87	120	30	72	31,267	800	0,008	4000	4300
062299	174	4	107	170	50	90	31,267	1200	0,01	2800	9700
062232	173b	5	88	120	30	72	44,399	800	0,008	4000	5100
063614	174a	5	106	170	50	90	44,399	1600	0,01	2800	10600
063662	175	5	146,5	250	75	130	44,399	2000	0,01	2200	34000
063633	174b	6	107,5	170	50	90	63,348	1600	0,01	2800	13300
063656	175a	6	148	250	75	130	63,348	2000	0,01	2200	37000
063680	176	6	184	350	120	168	63,348	4000	0,015	1200	82000





APPLICATION

For counter-clamping workpieces with large boreholes, such as pipes on lathes and grinding machines.

TYPE

With interchangeable centering taper attachments. Optionally with draw-off nut or fixed shaft.

CUSTOMER BENEFITS


High flexibility thanks to interchangeable centering taper attachments
 Quick change of interchangeable centering taper attachments

TECHNICAL FEATURES

Body hardened and ground Centering taper insert hardened and ground



A06 Revolving centering taper




Item no.	Size	Mount MT	A mm	Workpiece weight max. kg	Concen- tricity deviation max. mm	Speed max. min ⁻¹	Weight g
304562	108	4	103	800	0,005	3800	2200
304563	110	5	128	1600	0,005	3000	4800
304564	114	6	159	3000	0,005	2600	12000

With fastening screw and disc, without centering taper attachment Concentricity deviation measured at conical mount

A06

Revolving centering tapers with draw-off nut, for high load



	Item no.	Size	Mount MT	A mm	Workpiece weight max. kg	Concen- tricity deviation max. mm	Speed max. min ⁻¹	Weight g				
	304583	494	4	118	1000	0,005	7000	3200				
	304584	495	5	140	2000	0,005	6000	6500				
	304585	496	6	168	3500	0,005	4800	13500				
,	With fastering agrow and diag without containing tanget at the hereit											

With fastening screw and disc, without centering taper attachment Concentricity deviation measured at conical mount

A07 Fixed shafts



	Item no. 304580 304581	Mount MT	Amm	Workpiece weight max. kg	Concentricity deviation max.	Weight g
	304580	4	45	2000	mm 0,003	800
	304581	5	60	4800	0,003	2000
1	304582	6	70	12000	0,003	5500

With fastening screw and disc, without centering taper attachment Version with draw-off nut on request

Concentricity deviation measured at conical mount



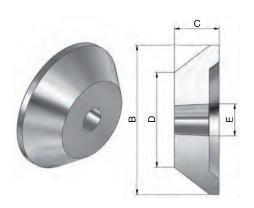
MZK

A06 Suitable **inserts AZ** for centering tapers, standard version, taper 75°



_		<u></u>		-	-	-	-	
	Item no.	Size	for MT	Bmm	C mm	D mm	Emm	Weight g
	304565 ¹⁾	1	4	60	68	5	32	900
	304566	2	4	100	45	45	32	1500
	304567	3	4	150	45	95	32	4100
	304568	4	4	200	45	145	32	6000
	304569	5	4	250	45	195	32	8500
	304570	1	5	100	43	45	40	1500
	304571	2	5	150	43	95	40	4400
	304572	3	5	200	43	145	40	6100
	304573	4	5	250	43	195	40	8100
	304574	5	5	300	43	245	40	11600
	304575	1	6	150	54	95	50	3000
	304576	2	6	200	54	145	50	8100
	304577	3	6	250	54	195	50	11100
	304578	4	6	300	54	245	50	14000
	304579	5	6	350	54	295	50	18800
	1) \ \ / ith out five							

¹⁾ Without fixing by screw and washer






SOLID CENTRES

Optimally suited for the counter-clamping of workpieces on turning machines with tailstock bearing and grinding machines in one set-up as well as for measurement technology. The solid centres are hardened and ground.

ADVANTAGES AT A GLANCE

- $\ensuremath{\textcircled{}}$ High wear resistance thanks to tool steel / carbide insert
- $\ensuremath{\textcircled{}}$ High load capacity and rigidity thanks to compact design
- \odot Concentricity deviation of up to 0.005 mm



FZS



APPLICATION

For counter-clamping workpieces on lathes with tailstock bearing and grinding machines.

TYPE

Designs with concentricity of 0.003 mm or higher are available on request.

CUSTOMER BENEFITS

High wear resistance thanks to tool steel / carbide insert
 High load capacity and rigidity since tips are one piece

TECHNICAL FEATURES


- Solid centres are hardened and ground

A07 DIN 806, full point, ground, with full carbide tip




Item no.	Mount MT	A mm	Bmm	d1 mm	l1 mm	Weight g
326786	2	18	100	17,78	36	175
306402	3	24,1	125	23,825	44	400
221398	4	31,6	160	31,267	57,5	855
326816	5	44,7	200	44,399	70,5	2160

A07 DIN 806, full point, ground, with carbide insert and regrinding line



Item no.	Mount MT	A mm	Bmm	D mm	d1 mm	l1 mm	Weight g
017171	2	18	100	7	17,78	36	155
017172	3	24,1	125	11	23,825	44	360
017173	4	31,6	160	14	31,267	57,5	770
017174	5	44,7	200	18	44,399	70,5	1950

A07 DIN 806, full point, material: tool steel

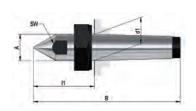


	Item no.	Mount MT	A mm	Bmm	d1 mm	l1 mm	Weight g
	013706	0	9,2	70	9,045	20	30
	013707	1	12,2	80	12,065	26,5	60
	013709	2	18	100	17,78	36	150
	013711	3	24,1	125	23,825	44	340
	013712	4	31,6	160	31,267	57,5	760
	013715	5	44,7	200	44,399	70,5	1920
	013718	6	63,8	270	63,348	88	5200






A07 Similar **DIN 807, full point,** with draw-off nut and SW, material: tool steel



	tem no.	Mount MT	A mm	B mm	С	d1 mm	l1 mm	Key-width SW	Weight g
(005654	3	24,1	138	M27x1,5	23,825	57	19	580
C	005357	4	31,6	175	M36x1,5	31,267	72,5	27	800
(005381	5	44,7	217	M48x1,5	44,399	87,5	36	2900
C	005426	6	63,8	290	M68x1,5	63,348	108	55	7200

A07 Similar DIN 807, full point, with draw-off nut and SW, with extended centre point, material: tool steel




Item no.	Mount MT	A mm	B mm	С	D mm	d1 mm	l1 mm	Key- width SW	Weight g
249576	3	24,1	148	M27x1,5	10	23,825	67	19	600
249577	4	31,6	186,5	M36x1,5	14	31,267	84	27	1285
249578	5	44,7	242	M48x1,5	16	44,399	112	36	3000
249579	6	63,8	330	M68x1,5	20	63,348	148	55	7900

A07 Draw-off nut

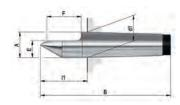
Item no.	С	Hmm	Key-width SW	Weight
005656	M27x1,5	17,5	41	110
005359	M36x1,5	21	55	240
005383	M48x1,5	23	75	480
005428	M68x1,5	25,5	100	900

A07 DIN 806, half point, ground, with carbide insert



Item no.	Mount MT	A mm	B mm	D mm	Emm	Fmm	d1 mm	l1 mm	Weight g
027439	2	18	100	7	11	30	17,78	36	150
027440	3	24,1	125	11	15	38	23,825	44	335
026571	4	31,6	160	14	21	50	31,267	57,5	750
027441	5	44,7	200	18	29,4	63	44,399	70,5	1830

A07 DIN 806, half point, material: tool steel



Item no.	Mount MT	A mm	B mm	Emm	Fmm	d1 mm	l1 mm	Weight g
013868	2	18	100	11	30	17,78	36	145
013870	3	24,1	125	15	38	23,825	44	310
013871	4	31,6	160	21	50	31,267	57,5	710
013997	5	44,7	200	29,4	63	44,399	70,5	1925



TURNING AND MILLING IN ONE SET-UP



Application example face driver CoE in combination with a revolving live centre. **Turning and milling workpieces in one set-up.**



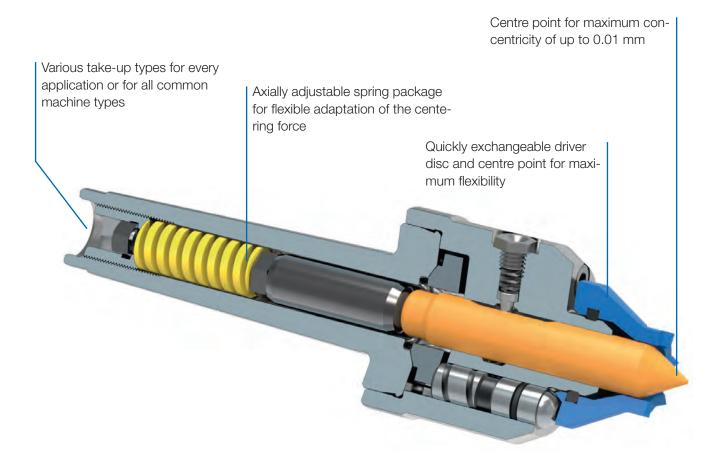


CONSTANT FACE DRIVERS

The Constant face drivers of RÖHM are optimally suited for the rational turning and milling of workpieces over their entire length. All Constant face drivers are developed according to the modular principle, so that a universal exchange of a large multitude of driver discs and centre points is possible.

ADVANTAGES AT A GLANCE

- $\odot\,$ Maximum flexibility thanks to the modular principle
- ☉ High concentricity thanks to narrow tolerances
- O Constant clamping force thanks to mechanical or hydraulic pressure compensation, even for uneven workpiece faces



Operation guide





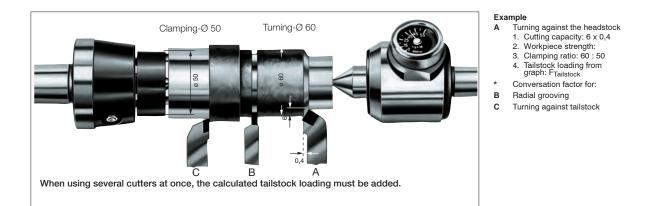


TYPE	CoE	СоА	СоК
Machining	Turning and milling in one set-up Patended compensating driving disc, radially backlash-free	Turning	Turning For machining workpieces which are highly unbalanced, very heavy, for high chip removal or for irregu- lar cutting
Concentricity deviation max.	0.015 mm	0.015 mm	0.015 mm
Actuation	not power-operated	not power-operated	power-operated
Pressure compensation	mechanical	hydraulic / mechanical	mechanical
Workpiece weight	up to 100 kg	up to 100 kg	up to 350 kg
Centre point	resilient	resilient	fixed
Clamping-Ø	8 - 80 mm	8 - 80 mm	8 - 80 mm
Adapter	with morse taper / with cylindrical shank	with morse taper / with morse taper and draw-off nut / with cylindrical shank for clamping in lathe chucks / with short taper / in flange type	with centring mount for adapter plate
Page	2040	2043	2052

TYPE	СоМ	СоВ
Machining	Turning	Turning
	For clamping large and heavy workpieces, as well as workpieces with extremely uneven faces	For clamping large and heavy workpieces, as well as workpieces with extremely uneven faces
Concentricity deviation max.	0.015 mm	0.015 mm
Actuation	not power-operated	not power-operated
Pressure compensation	mechanical	hydraulic
Workpiece weight	up to 500 kg	up to 500 kg / 1.000 kg
Centre point	resilient, axially adjustable	resilient, axially adjustable
Clamping-Ø	50 - 250 mm	63 - 160 mm
Adapter	with morse taper / with short taper	with morse taper / with short taper
Page	2055	2055

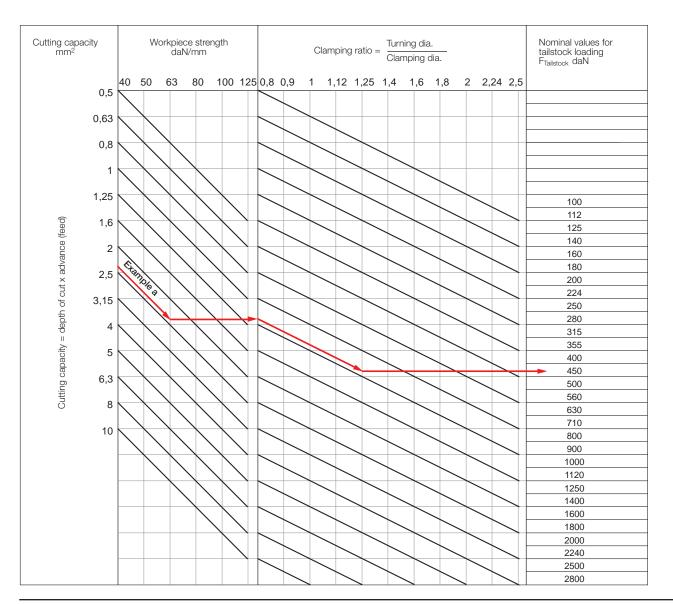


Clamping power diagramm



Workpiece strength daN/mm ²	40	50	63	80	100	125
	St 34-37	St 42	St 50	St 60-70	20 MnCr 5	18CrNi 8
Material	9-15 S 20	C 10	C 15-22	C 35-45	C 60	30 CrMoV 9
Wateria	GG 14-35	GG 40	22 S 20	16 MnCr 5	15 CrNi 6	50 CrMo 4
	GGG-38	GGG-42	GGG-50	GGG-60	GGG-80	105 WCr 6

The RÖHM slide rule, Item No. 88230 may also be used for easy calculation of the axial clamping power.



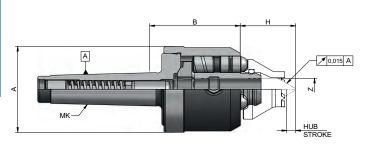
= 2,4 mm² = 63 daN/mm² = 1,2

= 450 daN

F_{Tailstock} x 1,5

F_{Tailstock} x 2

CoE - turning and milling



APPLICATION

For the rational **turning and milling** of workpieces on its entire length without reclamping with maximum precision.

TYPE

Basic body with morse taper and mechanical pressure compensation. Clamping circuit Ø 8-80 mm. Workpiece weight max. 100 kg.

CUSTOMER BENEFITS

- ۍ او
- For **turning and milling** in one set-up Compensating driving disc, radially backlash-free Maximum concentricity deviation of 0.015 mm for maximum precision 3 3
- Stable and constant workpiece length stop on the front side thanks to resilient centre point
- Maximum flexibility thanks to universal exchange of driving disc and centre point

TECHNICAL FEATURES

Guide value for axially permissible total load on 3 support pistons: 9000 N

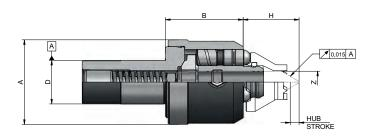


A14

Basic body with morse taper (all basic bodies without driving disc and centre), mechanical

Item no.	MT	A mm	Bmm	Hmm	Zmm	Centres stroke mm	Weight approx. g
310065	3	62	65	max. 38 min. 26	16	10	1800
310066	4	62	65	max. 38 min. 26	16	10	1900
310068	5	62	65	max. 38 min. 26	16	10	2000

Other take-ups available on request



APPLICATION

For the rational turning and milling of workpieces on its entire length without reclamping with maximum precision.

TYPF

Basic body with cylinder shaft and mechanical pressure compensation. Clamping circuit Ø 8-80 mm. Workpiece weight max. 100 kg.

CUSTOMER BENEFITS

- ۍ او او
- For **turning and milling** in one set-up Compensating driving disc, radially backlash-free Maximum concentricity deviation of 0.015 mm for maximum precision Stable and constant workpiece length stop on the front side thanks to ĕ
- Maximum flexibility thanks to universal exchange of driving disc and centre Э point

TECHNICAL FEATURES

Guide value for axially permissible total load on 3 support pistons: 9000 N



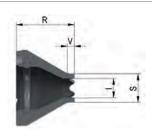
A14

Basic body with cylindrical shank (all basic bodies without driving disc and centre), mechanical

Item no.	Center Ø mm	Amm	Bmm	Hmm	Zmm	Centres stroke mm	Weight approx. g
310071	25	62	56	max.38 min.26	16	10	1900
310072	32	62	56	max.38 min.27	16	10	2000
0.1							

Other take-ups available on request

A14 Driving discs, toothed, right- and left-hand rotation, free from play, max. workpiece hardness 35 HRC



Item no.	Clamping circuit Ø S mm	Approx. turning range	l mm	Rmm	Vmm	Assoc. centre point Ø Y mm	Axial load max. N
1209000	8	9-16	4,5	38	4	4	4000
1209001	10	11-20	4,5	38	4	4	6000
1209002	12	13-24	7	36	4	6	6000
1209003	16	17-32	11	33	4	10	6000
1209004	20	21-40	13	30	4	12	8000
1209005	25	26-50	17	30	8	16	9000
1209006	32	33-64	22	30	10	16	9000

Driving discs with carbide toothing on request

A14 Driving discs, with interchangeable carbide driving plates 6 x 3.2, right- and left-hand rotation, free from play, max. workpiece hardness 40 HRC



Item no.	Clamping circuit Ø S mm	Approx. turning range	l mm	Rmm	Vmm	Assoc. centre point Ø Y mm	Axial load max. N
1209007	20	21-40	7	30	8	6	9000
1209008	25	26-50	11	30	8	10	9000
1209009	32	33-64	17,5	30	10	16	9000
1209010	40	41-80	27	30	16	16	9000


A14

Driving discs, with interchangeable carbide driving plates 6 x 3.2, right- and left-hand rotation, free from play, max. workpiece hardness 40 HRC



Item no.	Clamping circuit Ø S mm	Approx. turning range	l mm	Rmm	Assoc. centre point Ø Y mm	Axial load max. N
1209011	50	51-100	36	30	16	9000
1209012	63	64-126	49	30	16	9000
1209013	80	81-160	66	30	16	9000

A14 Centres



Item no.	Clamping circuit Ø S mm	N mm	Ymm	Zmm
1209016	8-10	90	4	16
1209017	12	90	6	16
1209018	16	90	10	16
1209019	20	90	12	16
1209020	25-80	90	16	16

Centering taper on request

A14

Carbide driving plates, right- and left-hand rotation



I	Item no.	Size	Clamping circuit Ø mm
(088970	6x3,2	20-80

Mounting sleeve for clamping the face driver in the lathe chuck

A14

-	-	
<u> </u>	-	13

Item	no.	MT inside	A mm	Bmm	C mm	D mm	Gmm
0850	33	3	32	39	32	40	23,825
0850	34	4	40	47	42	50	31,267
0850	35	5	55	62	52	60	44,399

CoE - product ranges

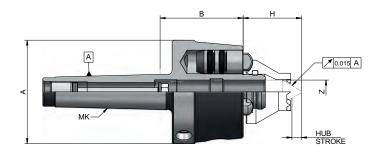
A14 CoE small assortment in wooden box, mechanical pressure compensation, clamping circuit ø 12-50 mm, turning range 13-100 mm Included in delivery: 1x basic body, 4x driving discs (clamping circuit Ø 12, 20, 32, 50), 3x centre points (centering Ø 6, 12, 16)



Item no.	Mount	Weight approx. g
10004070	ZA 32	3600
1209048	MK 3	3600
1209049	MK 4	3870
1209050	MK 5	4550



CoA - turning



APPLICATION

For the rational turning of workpieces on its entire length without reclamping with maximum precision.

TYPE

Basic body with morse taper and hydraulic pressure compensation. Clamping circuit \emptyset 8-80 mm. Workpiece weight max. 100 kg.

CUSTOMER BENEFITS

- Ocnstant clamping force thanks to hydraulic pressure compensation, even for uneven workpiece faces
 Stable and constant workpiece length stop on the front side thanks to
- resilient centre point Maximum concentricity deviation of 0.015 mm for maximum precision
- ۲ Maximum flexibility thanks to universal exchange of driving disc and centre point

TECHNICAL FEATURES

Guide value for axially permissible total load on 3 support pistons: 20.000 N



A14

Basic body with morse taper (basic body without driving disc and center), hydraulic

Item no.	MT	Amm	Bmm	Hmm	Zmm	Centres stroke mm	Weight approx. g
088173	3	70	54	max. 45 min. 26	16	10	1600
088174	4	70	56,5	max. 45 min. 26	16	15	1800
088175	5	70	56,5	max. 45 min. 26	16	15	2800
088176	6	70	56,5	max. 45 min. 26	16	15	4400



For the rational turning of workpieces on its entire length without reclamping with maximum precision.

TYPE

Basic body with morse taper, draw-off nut and hydraulic pressure compensation. Clamping circuit Ø 8-80 mm. Workpiece weight max. 100 kg.

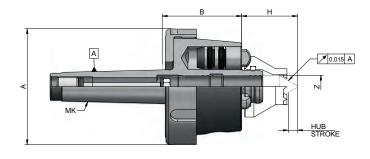
CUSTOMER BENEFITS

- € Constant clamping force thanks to hydraulic pressure compensation, even
- for uneven workpiece faces Stable and constant workpiece length stop on the front side thanks to ۲
- resilient centre point Maximum concentricity deviation of 0.015 mm for maximum precision
- ۍ ک Maximum flexibility thanks to universal exchange of driving disc and centre point

TECHNICAL FEATURES

Guide value for axially permissible total load on 3 support pistons: 20.000 N

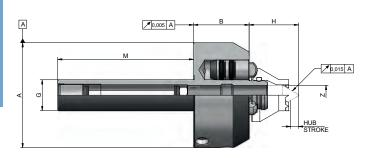




A14 Basic body with morse taper, with draw-off nut (basic body without driving disc and centre), hydraulic

Item no.	MT	A mm	B mm	Hmm	Zmm	Centres stroke mm	Weight approx. g
088177	3	82	54	max. 45 min. 26	16	10	1800
088178	4	82	56,5	max. 45 min. 26	16	15	2200
088179	5	82	56,5	max. 45 min. 26	16	15	3000
088180	6	82	56,5	max. 45 min. 26	16	15	4600

CoA - turning



APPLICATION

For the rational turning of workpieces on its entire length without reclamping with maximum precision.

TYPE

Basic body with cylindrical shank and hydraulic pressure compensation. Clamping circuit Ø 8-80 mm. Workpiece weight max. 100 kg.

CUSTOMER BENEFITS

- Oonstant clamping force thanks to hydraulic pressure compensation, even for uneven workpiece faces
 Stable and constant workpiece length stop on the front side thanks to
- resilient centre point Maximum concentricity deviation of 0.015 mm for maximum precision
- ۲ Maximum flexibility thanks to universal exchange of driving disc and centre point

TECHNICAL FEATURES

Guide value for axially permissible total load on 3 support pistons: 20.000 N



Δ14

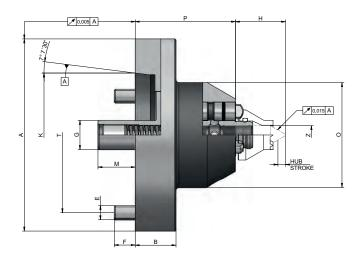
Basic body with cylindrical shank for clamping in lathe chucks, with spring package (basic body without driving disc and centre), mechanical / hydraulic

Item	no.	Clamping diameter A mm	B mm	G mm	Hmm	M mm	Zmm	Centres stroke mm	Weight approx. g
0880	74 ¹⁾	85	45	25	max. 45 min. 26	110	16	15	2300
31308	85 ²⁾	85	45	25	max. 45 min. 26	110	16	15	2300

¹⁾ With hydraulic compensation

²⁾ With mechanical compensation

Dimension G is no clamping surface



APPLICATION

For the rational turning of workpieces on its entire length without reclamping with maximum precision.

TYPE

Basic body with short taper and mechnical pressure compensation. Clamping circuit Ø 8-80 mm. Workpiece weight max. 100 kg

CUSTOMER BENEFITS

- € Constant clamping force thanks to mechanical pressure compensation, even for uneven workpiece faces
- Stable and constant workpiece length stop on the front side thanks to resilient centre point
- (\mathbf{F})
- Maximum concentricity deviation of 0.015 mm for maximum precision Maximum flexibility thanks to universal exchange of driving disc and centre ŏ point

TECHNICAL FEATURES

Guide value for axially permissible total load on 3 support pistons: 20.000 N

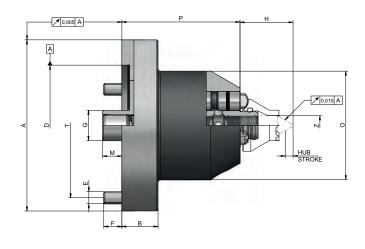


A14

Basic body with short taper ISO 702-1 (DIN 55026), with spring package (basic body without driving disc and center), mechanical

Item no.	Short- taper	A mm	B mm	E	Fmm	G mm	H mm	K mm	M mm	0 mm	P mm	T mm	Z mm	Centres stroke mm	Weight approx. g
313905	5	133	-	M 10	15	25	max. 45 min. 26	82,563	32	90	86	104,8	16	10	6500
313906	6	165	35	M 12	18	25	max. 45 min. 26	106,375	32	90	86	133,4	16	10	7000
313907	8	210	40	M 16	23	25	max. 45 min. 26	139,719	32	90	86	171,4	16	10	8100

CoA - turning



APPLICATION

For the rational turning of workpieces on its entire length without reclamping with maximum precision.

TYPE

Basic body with centring mount and hydraulic/mechanical pressure compensation. Clamping circuit Ø 8-80 mm. Workpiece weight max. 100 kg.

CUSTOMER BENEFITS

- Constant clamping force thanks to hydraulic/mechanical pressure compensation, even for uneven workpiece faces
 Stable and constant workpiece length stop on the front side thanks to resilient centre point
 Maximum concentricity deviation of 0.015 mm for maximum precision
 Maximum flexibility thanks to universal exchange of driving disc and centre point point

TECHNICAL FEATURES

Guide value for axially permissible total load on 3 support pistons: 20.000 N -



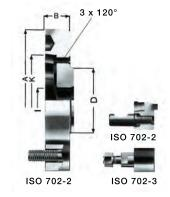
A14

Basic body flange type, with spring set (basic body without driving disc and center), mechanical / hydraulic

Item no.	A mm	Bmm	D mm	E	Fmm	G mm	H mm	M mm	O mm	P mm	T mm	Zmm	Centres stroke mm	Weight approx.g
0880461)	142	30	100	M 10	15	25	max. 45 min. 26	61	90	98	120	16	15	7300
313910 ²⁾	142	30	100	M 10	15	25	max. 45 min. 26	16	90	98	120	16	10	7300

¹⁾ With hydraulic compensation ²⁾ With mechanical compensation

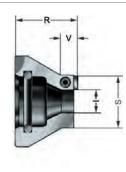
Adapter plate CoA



A14 Adapter plate **short taper**

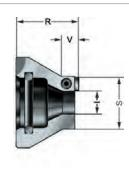
Item no.	Design	Taper	A mm	B mm	D mm	Imm	K mm	Weight approx. g			
088485	ISO 702-1	5	140	30	100	38	82,563	3100			
088486	ISO 702-1	6	167	35	100	38	106,39	4800			
088487	ISO 702-1	8	216	40	100	38	139,735	8700			
088488	ISO 702-1	11	280	45	100	38	196,885	17000			
088480	ISO 702-3	5	140	30	100	38	82,563	3100			
088481	ISO 702-3	6	167	35	100	38	106,39	4800			
088482	ISO 702-3	8	216	40	100	38	139,735	8700			
088483	ISO 702-3	11	280	45	100	38	196,885	17000			
088495	ISO 702-2	5	140	30	100	38	82,563	3100			
088496	ISO 702-2	6	167	35	100	38	106,39	4800			
088497	ISO 702-2	8	216	40	100	38	139,735	8700			
088498	ISO 702-2	11	280	45	100	38	196,885	17000			

A14 Driving discs, with interchangeable carbide driving plates 6 x 3.2, right- and left-hand rotation, max. workpiece hardness 40 HRC



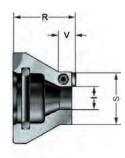
Item no.	Clamping circuit Ø S mm	Approx. turning range	l mm	R mm	V mm	Assoc. centre point Ø Y mm	Axial load max. N
088545	20 H	21-40	7	30	5	6	8000
088546	25 H	26-50	11	30	8	10	8000
088547	32 H	33-64	17,5	30	10	16	8000

A14 Driving discs, with interchangeable carbide driving plates 6 x 3.2, right-hand rotation, max. workpiece hardness 40 HRC



Item no.	Clamping circuit Ø S mm	Approx. turning range	l mm	R mm	V mm	Assoc. centre point Ø Y mm	Axial load max. N
089065	20 H	21-40	7	30	5	6	8000
089066	25 H	26-50	11	30	8	10	8000
089067	32 H	33-64	17,5	30	10	16	8000

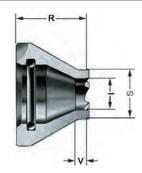
A14 Driving discs, with interchangeable carbide driving plates 6 x 3.2, left-hand rotation, max. workpiece hardness 40 HRC



Item no.	Clamping circuit Ø S mm	Approx. turning range	l mm	Rmm	V mm	Assoc. centre point Ø Y mm	Axial load max. N
089085	20 H	21-40	7	30	5	6	8000
089086	25 H	26-50	11	30	8	10	8000
089087	32 H	33-64	17,5	30	10	16	8000

A14

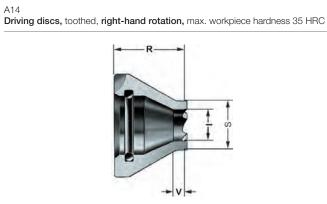
Driving discs, toothed, right- and left-hand rotation, max. workpiece hardness 35 HRC



Item no.	Clamping circuit Ø S mm	Approx. turning range	l mm	R mm	V mm	Assoc. centre point Ø Y mm	Axial load max. N
088541	8	9-16	4,5	38	4	4	4000
088542	10	11-20	4,5	38	4	4	6000
088543	12	13-24	7	36	4	6	6000
088544	16	17-32	11	33	4	10	6000
314995	20	21-40	13	30	4	12	8000
089578	25	26-50	17	30	4	16	10000

Driving discs with carbide toothing on request

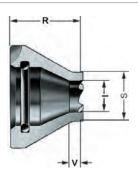
essories face



Item no.	Clamping circuit Ø S mm	Approx. turning range	l mm	Rmm	V mm	Assoc. centre point Ø Y mm	Axial load max. N
088061	8	9-16	4,5	38	4	4	4000
088062	10	11-20	4,5	38	4	4	6000
088063	12	13-24	7	36	4	6	6000
088064	16	17-32	11	33	4	10	6000
088065	20	21-40	13	30	4	12	8000
088066	25	26-50	17	30	8	16	10000
088067	32	33-64	22	30	10	16	12500
Driving diago	with oarbig	de teethiee	friation lin	na ar diam	and avain a		

Driving discs with carbide toothing, friction lining or diamond grain on request

A14 Driving discs, toothed, left-hand rotation, max. workpiece hardness 35 HRC



Item no.	Clamping circuit Ø S mm	Approx. turning range	l mm	Rmm	V mm	Assoc. centre point Ø Y mm	Axial load max. N
088081	8	9-16	4,5	38	4	4	4000
088082	10	11-20	4,5	38	4	4	6000
088083	12	13-24	7	36	4	6	6000
088084	16	17-32	11	33	4	10	6000
088085	20	21-40	13	30	4	12	8000
088086	25	26-50	17	30	8	16	10000
088087	32	33-64	22	30	10	16	12500

Driving discs with carbide toothing, friction lining or diamond grain on request

A14 Driving discs, with interchangeable carbide driving plates 9.5 x 3.2, right- and left-hand rotation, max. workpiece hardness 40 HRC



Item no.	Clamping circuit Ø S mm	Approx. turning range	H mm	C mm	Assoc. centre point Ø Y mm	Axial load max. N
088548	40	41-80	20	24	16	14000
088549	50	51-100	28	24	16	14000
088550	63	64-126	41	24	16	14000
088551	80	81-160	58	24	16	14000

A14 Driving discs, with interchangeable carbide driving plates 9.5 x 3.2, right-hand rotation, max. workpiece hardness 40 HRC



ltem no.	Clamping circuit Ø S mm	Approx. tur- ning range	H mm	Cmm	Assoc. centre point Ø Y mm	Axial load max. N
088068	40	41-80	20	24	16	14000
088069	50	51-100	28	24	16	14000
088070	63	64-126	41	24	16	14000
088071	80	81-160	58	24	16	14000

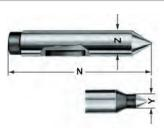
www.eshop.roehm.biz

A14 Driving discs, with interchangeable carbide driving plates 9.5 x 3.2, left-hand rotation




Item no.	Clamping circuit Ø S mm	Approx. turning range	Hmm	C mm	Assoc. centre point Ø Y mm	Axial load max. N
088088	40	41-80	20	24	16	14000
088089	50	51-100	28	24	16	14000
088090	63	64-126	41	24	16	14000
088091	80	81-160	58	24	16	14000

A14 Centres CoA



Item no.	Clamping circuit Ø S mm	N mm	Ymm	Zmm
088351	8-10	90	4	16
088352	12	90	6	16
088353	16	90	10	16
088354	20	90	12	16
088355	25-80	90	16	16
086758	25-80	110	16	16

A14 Centres CoA



Item no.	Taper Ø		N mm	Zmm	Weight approx. g
	A mm	Ymm			
086619	21	10	90	16	136
086620	27	16	90	16	153
688878	34	23	90	16	190
086621	40	29	90	16	210
688880	48	37	90	16	250
086622	56	45	90	16	312

A14

Carbide driving plates, right- and left-hand rotation



Item no.	Size	Clamping circuit Ø mm
088970	6x3,2	20-32
087931	9,5x3,2	40-80

A14

Carbide driving plates, right- or left-hand rotation

088209



Item no.	Size	Clamping circuit Ø mm
088810	6x3,2	20-32
088209	9.5x3.2	40-80

A14 **Mounting sleeve** for clamping the face driver in the lathe chuck



Item no.	MT inside	A mm	Bmm	C mm	D mm	G mm
085033	3	32	39	32	40	23,825
085034	4	40	47	42	50	31,267
085035	5	55	62	52	60	44,399
085036	6	75	83	62	70	63,448



C15 **Threaded pin**



Item no	. Size	Clamping circuit Ø mm
234695	M 4 x 6	20
048205	M 5 x 8	25+32
088205	M 5 x 8	40-80

Accessories face drivers CoA C12 O-ring



Item no.	Size
006252	21,82x3,53

A14 **RÕHM slide rule** for determining the axial tailstock force



Item no.
088230

C15 Semifluid grease F25 for face driver



Item no.	Design	Contents
036397	tin	1000 g



CoA - product ranges

A14 Basic equipment in a carton, hydraulic pressure compensation, clamping dia. 12 + 32 mm, turning range 13-64 mm



Item no.	MT	right-hand rotation	left-hand rotation	With draw-off nut.	Weight approx. g
088553	3	•			2100
088557	3	•		•	2400
088573	3		•		2100
088577	3		•	•	2400
088554	4	•			2400
088558	4	•		•	2700
088574	4		•		2400
088578	4		•	•	2700
088555	5	•			3300
088559	5	•		•	3600
088575	5		•		3300
088579	5		•	•	3600
088556	6	•			4900
088560	6	•		•	5200
088576	6		•		4900
088580	6		•	•	5200

A14

Small assortment in wooden box, hydraulic pressure compensation, clamping dia. 12-50 mm, turning range 13-100 mm Included in delivery: 1x basic body, 4x driving discs (clamping circuit Ø 12, 20, 32, 50), 2x centre points (centering Ø 6, 12)



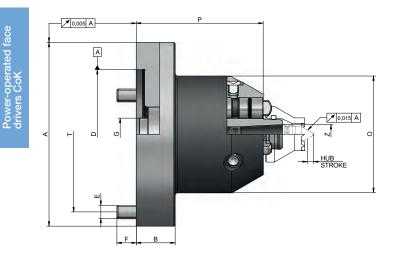
Item no.	MT	right-hand rotation	left-hand rotation	With draw-off nut.	Weight approx. g
088501	3	•			3900
088511	3	•		•	4200
088521	3		•		3900
088531	3		•	•	4200
088502	4	•			4300
088512	4	•		•	4600
088522	4		•		4300
088532	4		•	•	4600
088503	5	•			4900
088513	5	•		•	5200
088523	5		•		4900
088533	5		•	•	5200
088504	6	•			6600
088514	6	•		•	6800
088524	6		•		6600
088534	6		•	•	6800

A14 Large assortment in wooden box, hydraulic pressure compensation, clamping dia. 10-80 mm, turning range 11-160 mm Included in delivery: 1x basic body, 10x driving discs (clamping circuit Ø 10, 12, 16, 20, 25, 32, 40, 50, 63, 80), 5x centre points (centering Ø 4, 6, 10, 12, 16)



Item no.	MT	right-hand rotation	left-hand rotation	With draw-off nut.	Weight approx. g
088218	3	•			5600
088223	3		•		5600
088233	3	•		•	5900
088238	3		•	•	5900
088219	4	•			6000
088224	4		•		6000
088234	4	•		•	6300
088239	4		•	•	6300
088220	5	•			6600
088225	5		•		6600
088235	5	•		•	6900
088240	5		•	•	6900
088221	6	•			8300
088226	6		•		8300
088236	6	•		•	8500
088241	6		•	•	8500

CoK - power-operated 8-80 mm



APPLICATION

For machining workpieces with high unbalance, heavy weight, high chip removal or irregular cutting.

TYPE

Force-actuated face driver with mechanical pressure compensation. Clamping circuit Ø 8-80 mm. Max. workpiece weight 350 kg.

CUSTOMER BENEFITS

- Maximum concentricity deviation of 0.015 mm for maximum precision
 Workpiece longitudinal stop realized in centering
 Low centering force, even at max. cutting load
 Maximum flexibility thanks to universal exchange of driving disc and centre point

TECHNICAL FEATURES

The drivers are pressed against the workpiece with force-actuation

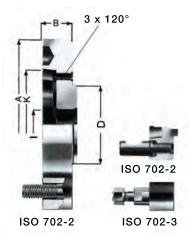


C15

Basic body (without centre, without draw-off nut), mechanical

Item no.	A mm	B mm	D mm	E	Fmm	G mm	O mm	P mm	T mm	Zmm	Centres stroke mm	Weight approx. g
313900	142	30	100	M 10	15	25	90	98	120	15	5	6500
Draw-off nu	Draw-off nut M 14x1.5 ld.No. 089229											

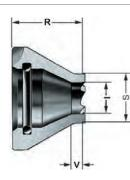
Adapter plate CoK



A14

Adapter plat	Adapter plate short taper										
Item no.	Design	Taper	A mm	B mm	D mm	l mm	Kmm	Weight approx. g			
088485	ISO 702-1	5	140	30	100	38	82,563	3100			
088486	ISO 702-1	6	167	35	100	38	106,39	4800			
088487	ISO 702-1	8	216	40	100	38	139,735	8700			
088488	ISO 702-1	11	280	45	100	38	196,885	17000			
088480	ISO 702-3	5	140	30	100	38	82,563	3100			
088481	ISO 702-3	6	167	35	100	38	106,39	4800			
088482	ISO 702-3	8	216	40	100	38	139,735	8700			
088483	ISO 702-3	11	280	45	100	38	196,885	17000			
088495	ISO 702-2	5	140	30	100	38	82,563	3100			
088496	ISO 702-2	6	167	35	100	38	106,39	4800			
088497	ISO 702-2	8	216	40	100	38	139,735	8700			
088498	ISO 702-2	11	280	45	100	38	196,885	17000			

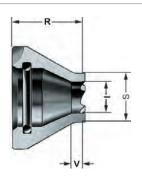
A14 Driving discs, toothed, right-hand rotation, max. workpiece hardness 35 HRC



	Item no.	Clamping circuit Ø S mm	Approx. turning range	l mm	Rmm	V mm	Assoc. centre point Ø Y mm	Axial load max. N
	088061	8	9-16	4,5	38	4	4	4000
	088062	10	11-20	4,5	38	4	4	6000
	088063	12	13-24	7	36	4	6	6000
	088064	16	17-32	11	33	4	10	6000
	088065	20	21-40	13	30	4	12	8000
	088066	25	26-50	17	30	8	16	10000
	088067	32	33-64	22	30	10	16	12500

Driving discs with carbide toothing, friction lining or diamond grain on request

A14 Driving discs, toothed, left-hand rotation, max. workpiece hardness 35 HRC



Item no.	Clamping circuit Ø S mm	Approx. turning range	l mm	Rmm	V mm	Assoc. centre point Ø Y mm	Axial load max. N
088081	8	9-16	4,5	38	4	4	4000
088082	10	11-20	4,5	38	4	4	6000
088083	12	13-24	7	36	4	6	6000
088084	16	17-32	11	33	4	10	6000
088085	20	21-40	13	30	4	12	8000
088086	25	26-50	17	30	8	16	10000
088087	32	33-64	22	30	10	16	12500

Driving discs with carbide toothing, friction lining or diamond grain on request

A14

Driving discs, with interchangeable carbide driving plates 9.5 x 3.2, right-hand rotation, max. workpiece hardness 40 HRC



Item no.	Clamping circuit Ø S mm	Approx. turning range	Hmm	Cmm	Assoc. centre point Ø Y mm	Axial load max. N
088068	40	41-80	20	24	16	14000
088069	50	51-100	28	24	16	14000
088070	63	64-126	41	24	16	14000
088071	80	81-160	58	24	16	14000

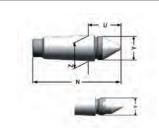
A14

Driving discs, with interchangeable carbide driving plates 9.5 x 3.2, left-hand rotation, max. workpiece hardness 40 HRC



Item no.	Clamping circuit Ø S mm	Approx. turning range	H mm	C mm	Assoc. centre point Ø Y mm	Axial load max. N
088088	40	41-80	20	24	16	14000
088089	50	51-100	28	24	16	14000
088090	63	64-126	41	24	16	14000
088091	80	81-160	58	24	16	14000

C15 **Centres,** CoK



Item no.	Clamping circuit Ø S mm	N mm	U mm	Y mm	Zmm	Workpiece weight max. kg
088121	8-10	67,5	28	4	15	55
088122	12	67	28	6	15	75
088123	16	67	28	10	15	150
088124	20-32	64	25	12	15	250
085002	40-80	60	21	M 14x1,5	15	350

A14

Power-operated face drivers CoK

Carbide driving plates, right- or left-hand rotation



Item no.	Size	Clamping circuit Ø mm
088209	9,5x3,2	40-80

A14

Carbide driving plates, right- and left-hand rotation



Item no.	Size	Clamping circuit Ø mm
087931	9,5x3,2	40-80

C15 Clamping spindle

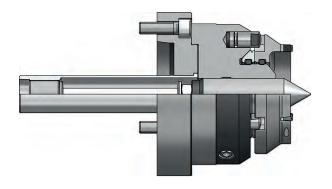


Item no.	Size	Clamping circuit Ø mm
088205	M 5 x 8	40-80

C15 **O-ring**



Special solutions



CoM - mechanical pressure compensation with driving disc

APPLICATION

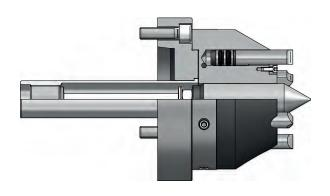
For clamping large and heavy workpieces, as well as workpieces with extremely uneven faces.

TYPE

Basic body and adapter plate with disc spring package and morse taper or short taper.

CUSTOMER BENEFITS

- Over the second sec
- Olamping circuit diameter 50-250 mm
- \boxdot Interchangeable driving disc



CoB - hydraulic pressure compensation with driving pin

APPLICATION

For clamping large and heavy workpieces, as well as workpieces with extremely uneven faces.

TYPE

Basic body with morse taper or short taper. Adapter plate with disc spring package.

CUSTOMER BENEFITS

- ∂ Resilient, stable centre point, axially adjustable
- Olamping circuit diameter 63-160 mm



The headquarters: our main plant in Sontheim/Brenz

The RÖHM main plant is located in Sontheim/Brenz. In this ultra-modern production facility comprising 41,000 m² optimum conditions have been achieved in order to solve the extensive range of discerning construction and production tasks making the company even better, faster and more efficient in the future.



Sontheim/Brenz

Sontheim I All national and international activities are planned and coordinated at the administrative headquarters in Sontheim. Thanks to the excellent infrastructure and transport routes, this location is ideal for a company relying on perfect product quality as well as maximum flexibility. Furthermore, the region around Sontheim offers another key basis for the success of our company: it is rich in quality awareness and motivated employees with the result that we are ideally prepared for the challenges of the future. The main plant uniquely unites mass production, serial production and customised individual production under a single roof.



Key locations for the company: Dillingen and St. Georgen

Such strong growth on the part of the RÖHM Group is also obviously associated with higher requirements on development and production capacities. The demands of today and tomorrow can be complied with the two facilities in Dillingen and St. Georgen.



Dillingen/Danube

St. Georgen

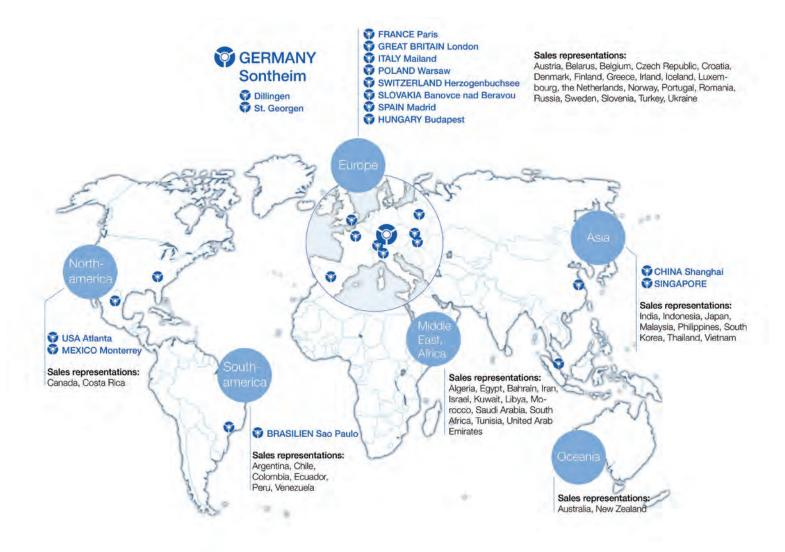
Plant Dillingen/Danube | This branch plant in Dillingen was put into operation by the RÖHM Group as early as 1953. Thanks to extremely positive development, the plant is subject to constant expansion and modernisation. For this reason, new modern production facilities were built in 1982 and 1991. In 2007 RÖHM built a new production hall for two portal turning and milling machines. This enables machining of workpieces up to 4 metres in length which will secure a leading market position for RÖHM in the future. More than 300 employees are primarily involved in engineering and manufacturing lathechucks, machine vices and special clamping equipment for turning and milling machinery as well as for machining centres.

Engineering and sales department St. Georgen

Apart from standard mandrels, tailor-made solutions for a wide variety of requirements are also manufactured here in this small but accomplished high-tech forge. RÖHM retains mechanical or power-operated mandrels, sliding jaw mandrels and hydraulic mandrels for its customers for tensioning workpieces in drill holes or interior contours.



Always close to our customers. With locations all around the world.



Customer orientation at RÖHM has less to do with marketing than with attitude. We consider customer proximity as an intensive dialogue with our partners as well as direct presence on key international markets.



Your contacts at RÖHM

Manufacturing and distribution bases

Germany:

RÖHM GmbH Heinrich-Röhm-Straße 50 89567 Sontheim/Brenz Tel 0049 73 25 – 16 0 Fax 0049 73 25 – 16 510 info@roehm.biz www.roehm.biz

RÖHM GmbH

Röhmstraße 6 89407 Dillingen Tel 0049 90 71 – 5 08-0 Fax 0049 90 71 – 5 08-174 infodlg@roehm.biz

RÖHM GmbH

Feldbergstr. 5

78112 St. Georgen Tel 0049 – 77 24 – 94 68 12 Fax 0049 – 77 24 – 51 89 Mobil 0152 – 22 88 70 50 stg.info@roehm.biz

Brazil:

RÖHM IND. E COM. DE FERRAMENTAS DE FIXAÇÃO LTDA.

Rod. Raposo Tavares, Km 14 - Bloco A 2° andar - sala 2 - CEP 05576-100 São Paulo Tel 0055 - 11 - 37 32 22 22 Fax 0055 - 11 - 37 35 30 97 vendas@rohm.com.br www.br.roehm.biz

China:

ROEHM China Co., Ltd.

Room 702, Building 24, No. 518 Xinzhuan Road, Songjiang District, 201612 Shanghai Tel 0086 – 21 – 37 70 53 95 Fax 0086 – 21 – 37 70 53 76 roehmcn@roehm.biz

Czech Republic:

RÖHM SLOVAKIA S.R.O. Partizanska 73 95701 Banovce nad Bebravou Slovakia Tel 00421 – 3 87 60 02 22 Fax 00421 – 3 87 60 02 24 Mobil 00421 – 902 556 777 info@roehm.sk

France:

RÖHM S.A.R.L. 325 rue Paul Langevin BP 90204 F-60744 Saint Maximin cedex Tel 0033 – 344 64 10 00 Fax 0033 – 344 64 00 68 fr.roehm@roehm.biz www.rohm.fr

Great Britain: ROHM (Great Britain) LTD.

Unit 12 the ashway centre Elm cresent Kingston-upon-Thames Surrey KT 2 6 HH Tel 0044 – 20 85 49 66 47 Fax 0044 – 20 85 41 17 83 rohmgb@roehm.biz www.uk.roehm.biz

Italy:

RÖHM Italia S. R. L. Via Reiss Romoli 17-19 20019 Settimo Milanese (MI) Palazzo Rothenberger Tel 0039 – 02 – 92 10 35 31 Fax 0039 – 02 – 92 10 17 53 rohmitalia@roehm.biz www.roehm-italia.it

Mexico:

RÖHM Products México S. de R.L. Emilio Garza Meléndez #6606 Col. Campestre Mederos Monterrey, N.L., México, C.P. 64970 Tel 0052 81 – 9627 – 0686 info@rohm-products.com

Switzerland:

RÖHM Spanntechnik AG Feldstraße 39, 3360 Herzogenbuchsee Tel 0041 – 629 56 30 20 Fax 0041 – 629 56 30 29 roehmch@roehm-spanntechnik.ch www.ch.roehm.biz

Singapore:

RÖHM Asia Pacific Pte. Ltd. 8 Ubi Road 2 #07-10 Zervex Singapore 408538 Tel 0065 – 64 43 77 48 Mobil 0065 – 83 28 89 80 info@sg.roehm.biz www.sg.roehm.biz

Slovakia:

RÖHM SLOVAKIA S.R.O. Partizanska 73 95701 Banovce nad Bebravou Slovakia Tel 00421 – 3 87 60 02 22 Fax 00421 – 3 87 60 02 24 Mobil 00421 – 9 14 12 29 32 info@roehm.sk

Spain:

 RÖHM Iberica S.A.

 C/Rejas, No. 9 Nave 11 D

 28022 Madrid

 Tel 0034 - 91 - 3 13 57 90

 Fax 0034 - 91 - 3 13 57 93

 rohmiberica@roehm.biz

 www.roehm-iberica.es

USA:

ROHM Products of America 2500 Northlake Drive 30024 Suwanee, GA Tel 001 – 770 – 963 – 8440 Fax 001 – 770 – 963 – 8407 rohmusa@roehm.biz www.us.roehm.biz

Poland:

RÖHM Polska Sp. z o.o. Aleje Jerozolimskie 424A 05-800 Pruszków Tel 0048 – 22 – 759 – 59 90 Fax 0048 – 22 – 759 – 59 99 roehmpolska@roehm.biz

Portugal:

RÖHM Iberica S.A. C/Rejas, No. 9 Nave 11 D 28022 Madrid Tel 0035 1926 85 38 81 es.pjfernandes@roehm.com www.roehm-iberica.es

Hungary:

RÖHM Hungaria Kft. Gyár u. 2. (BITEP Ipari Park) H-2040 Budaörs Tel 0036 – 209 – 324 597 jozsef.alker@roehm.biz

Presence on all continents from A for Australia to V for Vietnam. You can receive the contact information of our worldwide representations easily through www.roehm.biz.



Sales Agents in Germany

Baden-Wuerttemberg:

Thomas Haas Tel 0 77 25 / 91 48 95 Mobile 0152 / 22 88 71 20 thomas.haas@roehm.biz

Dominik Gotthelf Mobile 0152 / 22 88 70 93 dominik.gotthelf@roehm.biz

Richard Sedlak Tel 0 70 21 / 94 98 970 Mobile 0152 / 22 88 70 30 richard.sedlak@roehm.biz

Baden-Wuerttemberg / Rhineland-Palatinate / Saarland: Michael Schmitz Tel 00 33 3 88 72 04 03 Mobile 0152 / 22 88 70 18 michael.schmitz@roehm.biz

Baden-Wuerttemberg / Bavaria:

Dirk Gaarz Mobil 0152 / 22 88 71 16 dirk.gaarz@roehm.biz

Bavaria: Jan Birkholz Mobile 0152 / 22 88 70 14 jan.birkholz@roehm.biz

Gerhard Häutle Tel 0 90 71 / 7 29 93 22 Mobile 0152 / 22 88 70 15 gerhard.haeutle@roehm.biz

Christian Heigl Mobile 0152 / 22 88 70 26 christian.heigl@roehm.biz

Bavaria / Thuringia: Steffen Blatz Mobile 0152 / 22 88 70 16 steffen blatz@roehm biz

North Rhine-Westphalia / Rhineland-Palatinate Ralf Schnichels Tel 0 21 52 / 8 97 35 47 Mobile 0152 / 22 88 70 25 ralf.schnichels@roehm.biz

North Rhine-Westphalia Friedhelm Schneider Tel 0 27 62 / 49 07 28 Mobile 0152 / 22 88 70 17 friedhelm.schneider@roehm.biz

North Rhine-Westphalia / Lower Saxony Thorsten Nolte Tel 0 27 21 / 12 01 82 Mobile 0152 / 22 88 70 31 thorsten.nolte@roehm.biz

Lower Saxony / Saxony Susanne Bormann Mobile 0152 / 22 88 70 88 susanne.bormann@roehm.biz

Berlin, Mecklenburg-Western Pomerania,

Brandenburg, Saxony-Anhalt: Hendrik Seifert Tel 0 30 / 70 07 24 59 Mobile 0152 / 22 88 70 32 hendrik.seifert@roehm.biz

Hesse:

Klaus Dieter Hofmann Tel 0 64 06 / 90 67 40 Mobile 0152 / 22 88 70 29 k.d.hofmann@roehm.biz

Hamburg / Bremen /

Schleswig-Holstein / Lower Saxony: Willi Phillip Hövermann Mobile 0152 / 22 88 71 48 WilliPhillip.Hoevermann@roehm.biz

Agents worldwide

Algeria:

RÖHM S.A.R.L. 325, rue Paul Langevin 60740 St. Maximin, FRANCE Tel 0033 / 344 64 10 00 Fax 0033 / 34 64 00 68 fr.roehm@roehm.biz www.rohm.fr

Argentina: Himaq S.R.L

Venezuela 3652, 1603 Villa Martelli Prov. Buenos Aires Tel 00 541 / 147 093 505, Fax 00 541 / 147 093 472 himaq@himaq.com.ar

Australia:

RÖHM Asia Pacific Pte. Ltd. 8 Ubi Road 2 #07-10 Zervex Singapore 408538 Tel 0065 - 64 43 77 48 Mobil 0065 - 83 28 89 80 info@sg.roehm.biz www.sg.roehm.biz

FISHER LAMCO PTY LTD Tel 0061 1300 838 572

mark.hughes@fisherlamco.com.au

Austria:

Richard Schörkhuber Lichtenhof 2 b Lichtennof 2 b 8511 St. Stefan ob Stainz Tel 00 43 / 34 63 / 8 15 10 Fax 00 43 / 34 63 / 8 15 60 Mobil 00 43 / 664 / 9 23 77 10 richard.schoerkhuber@roehm.biz

Schachermayer GmbH, Schachermayer Str. 2 Postfach 3000, 4021 Linz Tel 00 43 / 732 / 65 99-0 Fax 00 43 / 732 / 65 99 14 44 maschinenmetall@schachermayer.at

Lackner u. Urnitsch GmbH Bahnhofgürtel 37, 8020 Graz Tel 00 43 / 316 / 71 14 80-0 Fax 00 43 / 316 / 71 14 80 39 lackner@urnitsch.at

Haberkorn Ulmer GmbH

Hohe Brücke, 6961 Wolfurt Tel 00 43 / 55 74 / 69 5-0 Fax 00 43 / 55 74 / 69 5-99 nfo.wolfurt@haberkorn.com

Metzler GmbH u. Co. KG Oberer Paspelsweg 6-8, 6830 Rankweil Tel. 00 43 / 55 22 / 7 79 63 - 0 Fax 00 43 / 55 22 / 7 79 63 - 6 office@metzler.at

Belarus:

Denis Alexandrov Official Sales Consultant Russia on behalf of RÖHM GmbH Tel. +7 985 110 12 34 denis.alexandrov.external@roehm.biz www.roehm.ru

Belgium:

RÖHM S.A.R.L. 325, rue Paul Langevin 60740 St. Maximin, FRANCE Tel 0032 495 72 73 99 Fax 0032 42 86 69 48 frederik.hamels@roehm.biz www.rohm.fr

BELTRACY

Bergensesteenweg 189 1600 Sint-Pieters-Leeuw BELGIUM Tel. 00 32 / 25 43 68 90 Fax 00 32 / 25 38 59 10 info@beltracy.be www.beltracy.be

Canada:

ROHM Products of America 2500 Northlake Drive, 30024 Suwanee, GA Tel 001 - 770 - 963 - 8440 Fax 001 - 770 - 963 - 8407 rohmusa@roehm.biz www.us.roehm.biz

Chile:

Robert Kralemann SERVICOMP Ltda. Av. Departamental 1595 La Florida - Santiago Tel 00 56 / 2 / 8 89 47 00 rkralemann@gmail.com Colombia: RÖHM IND. E COM. DE

FICHIM INU, E COM, DE FERRAMENTAS DE FIXAÇÃO LTDA. Rod. Raposo Tavares, Km 14 - Bloco A 2º andar - sala 2 - CEP 05576-100 São Paulo Tel 0055 - 11 - 37 32 22 22 Fax 0055 - 11 - 37 35 30 97 vendas@rohm.com.br www.br.roehm.biz

Costa Rica:

RÖHM IND. E COM. DE FERRAMENTAS DE FIXAÇÃO LTDA. Rod. Raposo Tavares, Km 14 - Bloco A 2º andar - sala 2 - CEP 05576-100 São Paulo Tel 0055 – 11 – 37 32 22 22 Fax 0055 – 11 – 37 35 30 97 vendas@rohm.com.br www.br.roehm.biz

Croatia: PFEIFER - TTI D.O.O.

40000 Cakovec, Croatia Tel 00 385-9/ 83 03 52 2 Fax 00 385-1/ 36 39 53 0 marijan.pfeifer@pfeifer-tti.hr

Denmark:

Ryttergaard Tools A/S Falkevej 13 3400 Hillerød Dänemark +45 36 41 22 66 Mail info@roehm dk

Ecuador: RÖHM IND. E COM. DE

FERRAMENTAS DE FIXAÇÃO LTDA. Rod. Raposo Tavares, Km 14 - Bloco A 2º andar - sala 2 - CEP 05576-100 São Paulo Tel 0055 – 11 – 37 32 22 22 Fax 0055 – 11 – 37 35 30 97 vendas@rohm.com.br www.br.roehm.biz

Egypt:

Dirk Jaegemann Trade Agency GmbH&Co.KG 28279 Bremen Tel 0049 / 42 18 39 21 30 Fax 00 49 / 42 18 39 89 21 info@djta.de

Finland:

Teräskonttori Oy, Muuntotie 3, 1510 Vantaa Tel 00 358 / 10 219 22 00 Fax 00 358 / 10 219 22 45 info@teraskonttori.fi

Ov Interfii I td

Teollisuuskatu 35-39 LH4 20520 Turku, Y-tunnus 2374026-3 Tel 00 358 / 2 01 47 45 00 Fax 00 358 / 2 01 47 45 01 info@interfii.com

Greece: K.S.PAPADOPOULOS & CO Ethnikis Antistaseos Str. 7-A 55134 Thessaloniki - Greece Tel 0030 2310 488758 Fax 0030 2310 488753 stefanos@agent.com.gr ntinos@agent.com.gr

India: RÖHM Asia Pacific Pte. Ltd. 8 Ubi Road 2 8 UDi Hoad 2 #07-10 Zervex Singapore 408538 Tel 0065 – 64 43 77 48 Mobil 0065 – 83 28 89 80 info@sg.roehm.biz www.sg.roehm.biz

Indonesia: RÖHM Asia Pacific Pte. Ltd.

8 Ubi Road 2 #07-10 Zervex Singapore 408538 Tel 0065 – 64 43 77 48 Mobil 0065 – 83 28 89 80 info@sg.roehm.biz www.sg.roehm.biz

PT. Germantara Tooling Service Indonesia

Jl. Raya Bekasi Km. 21 Pulogadung Trade Centre (PTC) Blok 8A/8 Jakarta 13920 - Indonesia Tel. +62 21 46834110 Mobile +62 811 9593027 kris@group.gts.co.id www.gts.co.id

PT SOMAGEDE INDONESIA

Komplek Griya Inti Sentosa Jl. Griya Agung No. 3 Sunter Agung, Jakarta 14350 - Indonesia Tel. +62 21 6410730 avi@somagede.com www.somagede.com

Iran:

Sakht Abzar Pars Co. (SAP) No. 19/4 Saeb Tabrizi St., North Abbas Shirazi Ave, Molla Sadra Ave., Tehran post code 19917 Tel. 00 98 / 21 / 88 03 18 88 Fax 00 98 / 21 / 88 03 77 33 sales@sap-iran.com

Ireland: ROHM (Great Britain) LTD.

Unit 12 the ashway centre Elm cresent Kingston-upon-Thames Surrey KT 2 6 HH Tel 0044 - 20 85 49 66 47 Fax 0044 - 20 85 41 17 83 rohmgb@roehm.biz www.uk.roehm.biz

Iceland:

Fossberg Ltd. Dugguvogi 6, 104 Reykjavik Tel. 00 354 / 57 57 606 E-mail: fossberg@fossberg.is

 Israel:

 ETMOS Tool Distributing Co. Ltd.

 34 HAHOFER ST., 5811702 Holon

 Tel. 00 972 - 3 / 55 81 933

 Fax 00 972 - 3 / 55 81 934

 etmos@etmos.co.il

Japan:

RÖHM Asia Pacific Pte. Ltd. 8 Ubi Road 2 #07-10 Zervex Singapore 408538 Tel 0065 - 64 43 77 48 Mobil 0065 - 83 28 89 80 info@sg.roehm.biz www.sg.roehm.biz

Takeda Trade Co., Ltd. NAKANOSHIMA DAI-BUILDING 603, 3-3-23, NAKANOSHIMA, KITA-KU 530-6106 OSAKA Tel. 00 81 3 6806 0757 hata@takeda-trade.co.jp

Luxemburg: RÖHM S.A.R.L.

325 rue Paul Langevin 60740 St. Maximin, FRANCE Tel 00 33 / 3 44 64 10 00 Fax 00 33 / 3 44 64 00 68 fr.roehm@roehm.biz

Malaysia: RÖHM Asia Pacific Pte. Ltd. 8 Ubi Road 2 #07-10 Zervex Singapore 408538 Tel 0065 – 64 43 77 48 Mobil 0065 – 83 28 89 80 info@sg.roehm.biz www.sg.roehm.biz

KS Precision Tools (M) SDN. BHD. A1-01-05, 1st Floor, Jalan SR 1/9 Taman Serdang Raya, Section 9, 43300 Seri Kembangan Selangor Darul Ehsan, Malaysia Tel. 603-8941 7168 michael@ks-precision.com



Agents worldwide

Marocco:

RÖHM S.A.R.L. 325, rue Paul Langevin 60740 St. Maximin, FRANCE Tel 0033 / 344 64 10 00 Fax 0033 / 34 64 00 68 fr.roehm@roehm.biz www.rohm.fr

New Zealand: RÖHM Asia Pacific Pte. Ltd. 8 Ubi Road 2 #07-10 Zervex Singapore 408538 Tel 0065 – 64 43 77 48 Mobil 0065 – 83 28 89 80 info@sg.roehm.biz www.sg.roehm.biz

Trade Tools I td

23 Olive Road, Penrose PO Box 112114 Auckland 1642, New Zealand Tel 0064 9 525 88 82 sales@tradetools.co.nz

Netherlands:

Boorwerk B.V. Flevolaan 52 A Industrieterrian Noord 1382 JZ Weesp Tel 00 31 / 294 / 43 20 50 Fax 00 31 / 294 / 43 21 52 mail@boorwerk.nl

RÖHM S. A. R. L. 325 rue Paul Langevin BP 90204 F-60744 Saint Maximin cedex Tel 0033 – 344 64 10 00 Fax 0033 – 344 64 00 68 fr.roehm@roehm.biz www.rohm.fr

Norway:

Ing. Yngve Ege A/S Ryenstubben 5 0679 Oslo 11 Tel 00 47 / 23 24 10 00 Fax 00 47 / 23 24 1001 ege@ege.no

Peru:

RÖHM IND. E COM. DE FERRAMENTAS DE FIXAÇÃO LTDA. Rod. Raposo Tavares, Km 14 - Bloco A 2º andar - sala 2 - CEP 05576-100 São Paulo Tel 0055 – 11 – 37 32 22 22 Fax 0055 – 11 – 37 35 30 97 vendas@rohm.com.br www.br.roehm.biz

Philippines: RÖHM Asia Pacific Pte. Ltd.

8 Ubi Road 2 #07-10 Zervex Singapore 408538 Tel 0065 – 64 43 77 48 Mobil 0065 – 83 28 89 80 info@sg.roehm.biz www.sg.roehm.biz

Nicklaus Machinery Corporation 1795 Malabon Street

Sta. Cruz, Manila 1014 Philippines Tel. +63 2 7118414 Mobil +63 917 8278812 nmcservice@yahoo.com www.nicklaus-machinery.com

Romania: KSN Technik Srl

Str. Tabacarilor 15B/103 400139 CLUJ-NAPOCA, Romania Tel 00 40 / 264 / 449 - 533 Fax 00 40 / 264 / 449 - 533 office@ksntechnik.ro

Russia:

Denis Alexandrov Official Sales Consultant Russia on behalf of RÖHM GmbH Tel. +7 985 110 12 34 denis.alexandrov.external@roehm.biz www.roehm.ru

Saudi Arabia, UAE, Bahrain, Kuwait, Oman, Quatar, Kazakhstan,

Lebanon: RÖHM Asia Pacific Pte. Ltd. 8 Ubi Road 2 #07-10 Zervex Singapore 408538 Tel 0065 – 64 43 77 48 Mobil 0065 – 83 28 89 80 info@sg.roehm.biz www.sg.roehm.biz

COBALT ME FZE

SAIF ZONE QI-05-077/C Sharjah, VAE Tel. +971 5568 34422 sales@cobalt-me.com

Sweden:

Techpoint Systemteknik AB Nyponvaegen 4 19144 Sollentuna Tel 00 46 / 86 23 13 30 Fax 00 46 / 86 23 13 45 info@techpoint.se

Luna AB

Sandbergsvägen 3, 44180 Alingsås Tel. 00 46 / 322 60 60 00 Fax 00 46 / 322 60 62 03 info@luna.se

Singapore: RÖHM Asia Pacific Pte. Ltd.

8 Ubi Road 2 #07-10 Zervex Singapore 408538 Tel 0065 - 64 43 77 48 Mobil 0065 - 83 28 89 80 info@sg.roehm.biz www.sg.roehm.biz

GP System Singapur PTE LTD No. 51, Bukit Batok Crescent, #04-04/05 Unity Centre, Singapur 658077 Tel. 00 65 / 68 61 - 26 63 Fax 00 65 / 68 61 - 35 00 enquiry@gpsystem.com

Slovenia

B T S COMPANY TRGOVINA IN ZASTOPANJE, D.O.O. Bratislavka 5 1000 Ljubljana Tel 00 38 / 6 1 584 14 40 masa.bitenc@bts-company.si

South Africa:

Supra Tooling and Accessoires (Pty) Ltd P.O. Box 1892 1460 Boksburg, Gauteng South Africa Tel. 0027 6467 4284 Fax 0027 11918 5492 supratoolig@mweb.co.za www.supratooling.co.za

Tooling Promotions

P.O. Box 3989 Vanderbijlpark 1900, Gauteng South Africa Tel 0027 016 931 1266 Fax 0027 016 931 1269 info@toolingpromotions.co.za www.toolingpromotions.co.za

South Korea: RÖHM Asia Pacific Pte. Ltd.

8 Ubi Road 2 #07-10 Zervex Singapore 408538 Tel 0065 – 64 43 77 48 Mobil 0065 – 83 28 89 80 info@sg.roehm.biz www.sg.roehm.biz

CHEONG DO MACHINE TOOL CO., LTD. RM A-6-103, 604-1, KURO-DONG KURO-KU, SEOUL, KOREA

Tel + 82 2 2678 4155 cdmt@chol.com www.cdmt.co.kr

ENT Co., Ltd.

Zip code 15090 42-404, 204, Gongdan 1-daero. Siheung-si, Gyeonggi-do, Korea Tel +82 31 430 67 89 chelee@naver.com www.entkr.com

Thailand: RÖHM Asia Pacific Pte. Ltd. 8 Ubi Road 2 #07-10 Zervex Singapore 408538 Tel 0065 - 64 43 77 48 Mobil 0065 - 83 28 89 80 info@sg.roehm.biz www.sg.roehm.biz

Krasstec Company Limited 1205 Rama9 Soi 55, Rama 9 Rd,

Suan Luang, Suan Luang Bangkok 10250 Thailand Tel 66 (0)2 732 1144 Mobile 66 (0) 81 941 0509 chaithat@krasstec.com

Tunisia: RÖHM S.A.R.L., 325 rue Paul Langevin 60740 St. Maximin, FRANCE Tel. 00 33 / 3 44 64 10 00 Fax 00 33 / 3 44 64 00 68 fr.roehm@roehm.biz

Turkey: Sintek Mühendislik Makina San. Ve Tic. Ltd. Sti. Tarabya Mahallesi Yumak Sok. No: 3/A1 34457 SARIYER – ISTANBUL Tel. 00 90 / 212 / 2 99 61 84 Fax 00 90 / 212 / 2 99 56 75 sinan.onurlu@sintekmuhendislik.com

Ukraine: Denis Alexandrov

Official Sales Consultant Russia on behalf of RÖHM GmbH Tel. +7 985 110 12 34 denis.alexandrov.external@roehm.biz www.roehm.ru

Venezuela:

RÖHM IND. E COM. DE FERRAMENTAS DE FIXAÇÃO LTDA
 FERRAMENTAS DE FIXAÇÃO LIDA.

 Rod. Raposo Tavares, Km 14 - Bloco A

 2º andar - sala 2 - CEP 05576-100

 São Paulo

 Tel 0055 - 11 - 37 32 22 22

 Fax 0055 - 11 - 37 35 30 97

 vendas@rohm.com.br
 www.br.roehm.biz

Vietnam: RÖHM Asia Pacific Pte. Ltd.

8 Ubi Road 2 #07-10 Zervex Singapore 408538 Tel 0065 – 64 43 77 48 Mobil 0065 – 83 28 89 80 info@sg.roehm.biz

www.sg.roehm.biz

CUONG ANH MACHINERY CO., LTD 2/27 Hoang Nhu Tiep, Bo De. Long Bien, Hanoi, Vietnam Hanoi Office: Suite 1005 - B. HH2B Building, Gia Thuy Street, Long Bien District, Hanoi, Vietnam + 84 24 3872 3571 Ho Chi Minh City Office: Suite 501, No 67 Pho Quang Street, 2 Ward, Tan Binh District, Ho Chi Minh City, Vietnam Tel 0283 547 0769 Tel 0283 547 0769 contact@cuonganhvn.com www.cuonganhvn.com



General Terms of Sale and Delivery

§ 1 Offer, conclusion of contract and contractual contents 1. Our Terms of Sale shall apply exclusively; we do not recognise contradictory terms and conditions or terms and conditions which deviate from our Terms of Sale unless we had explicitly approved their validity in writing. Our Terms of Sale shall also apply if we carry out the delivery to the buyer without reservation in the knowledge of contradictory terms and conditions of the buyer or terms and conditions which deviate from our Terms of Sale.

2. Our Terms of Sale shall only apply towards an entrepreneur within the meaning of Section 14 BGB [German Civil Code]

3. Our General Service Terms shall apply with precedence over these Terms of Sale in the respective valid version in cases, which comprise the service offer of RÖHM GmbH. 4. Our offers are always to be understood as invitatio ad offerendum and are therefore without obligation insofar as they have not explicitly been described as binding. The contract shall only be concluded with our written confirmation and in line with its contents and - if a written confirmation is missing - by the service/delivery. If a delivery/service is carried out immediately without a confirmation then the invoice shall at the same time be deemed as an order confirmation.

5. Costs for the production of drawings for special constructions are to be borne by the orderer insofar as the offer does not lead to an order for reasons, for which we are not responsible.

6. All details concerning weights, dimensions, services and technical data, which are contained in our printed material, catalogues, price lists or in other contractual docu-ments, merely serve for purposes of information and are only binding insofar as they are explicitly described as binding.

7. We reserve the right to make construction and form changes to the object of contract insofar as no changes are made hereto, which are deemed unreasonable for the orderer. 8. The documentation consists of the compilation drawing, the BOM with marking of the parts subject to wear and tear and spare parts as well as assembly instructions upon request. Respectively in German and/or, upon request, in English. This free documentation will be supplied in a digital form. The PDF format shall apply to drawings, BOMs and texts. Any scope of documentation beyond this is liable to costs respectively requires a special agreement. The documents may not be reproduced in full or in part, not made accessible to third parties or used for any other purpose apart from that for which they were handed over to the customer without our prior written authorization. 9. The corresponding measurement methods for tests, with which certain temperatures,

times and other measured or control values should apply, must be stipulated before start of delivery and recognised by both parties. If no stipulation is made the measure-ment methods usually applied by RÖHM shall apply, we shall provide the details thereof upon request

10. Samples will only be supplied against payment and owing to a separately placed order.

11. Assurances, collateral agreements and amendments to the contract require a written form in order to be valid. This requirement cannot be waived orally. 12. Placed orders are irrevocable unless the supplier has approved the revocation in

writing.

13. In case of export business the delivery is carried out at the conditions agreed on the order confirmation, the international regulations for the interpretation of customary contractual forms shall apply in addition (incoterms 2010 of the International Chamber of Commerce, respective valid status).

14. Our General Business Terms shall apply to the RÖHM online shop with the following supplementations:

a) The offer on the part of the customer is submitted binding as soon as the customer orders the products in the shopping basket by using the function "binding order".
 b) A purchase in the online shop is only possible if the customer actively agrees to our

General Business Terms. c) Mistakes and errors with regard to the goods availability, prices and other details and data excepted. Diagrams in the online shop are merely for the purpose of illustration respectively as visual aids; the description is binding.

d) We will inform the customer if the product ordered by the customer is temporarily or permanently not available.

15. Our product information", technical information leaflets as well as other product-specific publications shall apply in addition to the General Business Terms. These are always to be complied with in their current version.

§ 2 Prices

1. In the absence of special written agreements the prices in the Federal Republic of Germany shall apply "carriage paid" recipient plus the statutory value added tax. With export business the object of delivery shall be deemed as sold "ex works" if nothing is determined in the contract concerning the type of sale. A processing fee of EUR 15.00 will be charged for individual orders with a goods value of less than EUR 150.00 net, a processing fee of EUR 30.00 for orders with a goods value of less than EUR 50.00 net respectively plus the applicable rate of value added tax. This shall apply to deliveries within the domestic country and overseas. At the customer's request the goods can be delivered to an alternative shipping address against a logistics fee in the amount of EUR 10.00.

2. We would like to point out that we will only carry out the shipment at the customer's

request. This shall have no effect on the regulations according to Section 5. 3. We shall charge the prices valid upon conclusion of the contract, which are based on the cost factors which are valid at this time. Should these cost factors (in particular material, wages, energy, etc.) change between conclusion of the contract and the agreed delivery time then we are entitled to make a corresponding change to the prices. In case of export business the supplier is entitled to terminate the contract extraordinarily with regard to the part of the order that has not yet been completed or to adjust the prices for this accordingly in the event of a substantial devaluation in the currency, in which the order is concluded.

4. In case of conclusion ex works the goods will be conveyed at the costs and risk of the orderer. With all other consignments the provisions stipulated in the incotes and rest. respective valid status, will apply with regard to insurance and the assumption of risks. 5. We will inform the buyer of our production quantity for parts/products, which are pro-duced especially according to the buyer's requests. The buyer undertakes to purchase the quantities confirmed to him.

6. Excess and shortfalls in deliveries of up to 5 %, with special tools up to 10 %, at least however 2 pieces, are permitted and do not substantiate any quality defects. The respective delivery will be charged.

§ 3 Terms of payment 1. In the absence of a special agreement the payment is to be made without any deduction free paying agent within 10 days after the invoice date - also with partial deliveries. 2. In case of default of payment interest will be charged in the amount of the credit costs charged by banks, at least however interest in the amount of 9 % above the respective base lending rate of the ECB.

3. In case of export business the payments are to be made in line with the agreed terms of payment.

4. Costs of the payment transactions, in particular bank charges for overseas transfers to us, shall principally be for the expense of the customer.

§ 4 Delivery time

1. The start of the delivery deadline stated by us presumes the clarification of all tech-nical questions. Delivery dates stated by us are – insofar as not explicitly agreed or described as binding - non-binding and shall merely represent an expected delivery date. 2. The compliance with our delivery obligation further presumes the timely and proper fulfilment of the buyer's obligations, in particular the compliance with the agreed terms of payment. The right is reserved to the plea of the unfulfilled contract.

This right shall also consist of obligations from previous deliveries which have not been satisfied in full

3. The delivery deadline shall begin with the sending of the order confirmation, however not before the provision of the documents, permit, releases, etc., which are to be pro-

cured by the orderer, as well as not before the receipt of the agreed down payment. 4. If a binding delivery date has been agreed then the supplier also has to deliver within the deadline. The delivery deadline shall have been adhered to if the object of delivery has left the plant by the time it expires or notification has been given that the object is ready for delivery, the right is reserved to the timely and correct self-delivery. If the orderer changes his order with regard to parts of the delivery then the delivery deadline shall only begin to apply new again with the confirmation of the change. 5. Force majeure, war, civil commotion, strike, lock-out or measures of authorities, no

of transport means as well as theft – also at the sub-suppliers – shall release the supplier from the obligation to deliver within the agreed deadline. The orderer is to be notified immediately of the occurrence of the event and of the expected implications.

 Deliveries before expiry of the delivery time and in reasonable parts are permitted.
 The adherence to the delivery time presumes the fulfilment of the orderer's contractual obligations.

8. The regulations of Subclause 10 shall apply in the event of the delay in delivery or impossibility

§ 5 Passing of risk and acceptance

1. The risk shall pass to the orderer by no later than with the despatch of the delivered parts also if partial deliveries are made or we have taken over other services e.g. the shipping costs or delivery to the location and installation.

2. At the orderer's request the shipment shall be insured by us against theft, damages caused by breakage, transport, fire and water and other insurable risks at his costs.

3. If the shipment is delayed as a result of circumstances, for which the orderer is responsible, then the risk shall pass to the orderer from the day upon which the goods are ready for shipment; however we are obliged to procure the insurances, which he requests, at the request and costs of the orderer

Delivered objects are, even if they feature insignificant features, to be accepted by the orderer irrespective of the rights from Section 8.

§ 6 Delay in acceptance, order on call

1. If the orderer does not accept the object of contract within the deadline we are entitled to set him a reasonable final deadline, to dispose otherwise over the object after its expiry and to supply the orderer with a reasonably extended deadline. Our rights to cancel the contract under the pre-requisites of Section 326 BGB and to request damages owing to the non-fulfilment shall remain unaffected hereby. If we request damages owing to non-fulfilment we can request 40 % of the agreed price plus value added tax as compensation unless the orderer proves less damages. We reserve the right to assert higher actual damages.

2. Orders, which are confirmed by us on call, must – insofar as nothing special has been agreed – be accepted by no later than within one year from the order date. The same shall apply in case of date reservations or sustainable "on call position". Subclause 6.1 shall apply accordingly in case the goods are not called within the stated deadline.

§ 7 Reservation of title

1. The objects of the deliveries (reserved goods) shall remain our property until the fulfilment of all claims to which we are entitled against the buyer from the business rela-tionship. Insofar as the value of all security rights, to which we are entitled against the buyer, exceed the amount of all secured claims by more than 10 %, we will release a

corresponding part of the security rights at the buyer's request.2. During the existence of the reservation of title the buyer is prohibited from a pledge or assignment as collateral and the resale only permitted for resellers in the customary course of business and only under the condition that the reseller receives a payment from his customer or stipulates the reservation that the property shall only pass to the customer when he has satisfied his payment obligations.

3. In case of attachments, seizures or other disposals or interventions of third parties the buyer has to inform us immediately so that we can file an action according to Section 771 ZPO [German Code of Civil Procedure]. Insofar as the third party is not in the position to reimburse us the court and out-of-court costs of an action according to Section 771 ZPO, the buyer will be liable for the loss incurred to us. 4. The buyer undertakes to treat the object of purchase with due care and attention; he

is in particular obliged to sufficiently insure these at the value as new at his own costs against damages caused by fire, water and theft. Insofar as maintenance and inspection work is necessary the buyer must carry this out in time at his own costs.



General Terms of Sale and Delivery

5. In case of breaches of duty by the buyer, in particular with default of payment we are entitled to cancellation and to take the goods back; the buyer is obliged to hand the goods over. The taking back of goods respectively the assertion of the reservation of title does not require any cancellation of the supplier; these acts or an attachment of the reserved goods by us shall not represent a cancellation of the contract unless we had explicitly declared this.

6. If the buyer has resold the object of purchase in the ordinary course of business then be in the buyer has resold the object of pulcifies in the ordinary course of busiless then he shall hereby now already assign all claims to us in the amount of the final invoice amount (including value added tax) of our claim, to which he is entitled from the resale against his buyers or third parties, irrespective of whether the object of purchase has been resold without or after processing. The buyer shall also remain authorized to collect this claim after the assignment. Our authorization to collect the claim ourselves shall remain unaffected hereby. However, we undertake not to collect the claim as long as the buyer satisfies his payment obligations from the collected proceedings, is not in default of payment and in particular no application has been filed for the opening of insolvency proceedings or payments have been suspended. If this is however the case we can request that the buyer announces the assigned claims and their debtors to us, provides us all details which are necessary for the collection, hands over the associated documents and informs the debtors (third parties) of the assignment.

7. The processing or conversion of the object of purchase by the buyer is always carried out on our behalf. If the object of purchase is processed with other objects, which do not belong to us, then we shall acquire the co-ownership to the new object in the ratio of the value of the object of purchase (end invoice amount, including value added tax) to the other processed objects at the time of the processing. Incidentally, the same shall apply to the object produced by processing as to the object of purchase delivered under reservation.

8. If the object of purchase is inseparably mixed with other objects that do not belong to us then we shall acquire the co-ownership to the new object in the ratio of the value of the object of purchase (end invoice amount, including value added tax) to the other mixed objects at the time of the mixing. If the mixing is carried out to the extent that the object of the buyer is to be seen as the main object then it shall be deemed as agreed that the buyer assigns us the pro rata co-ownership. The buyer shall store the thus produced sole ownership or co-ownership on our behalf.

§ 8 Quality defects We shall be liable for quality defects as follows:

1. All those parts or services are to be subsequently improved free of charge at our choice, delivered or provided new, which - irrespective of the operating duration - feature a quality defect if this cause existed already at the time when the risk was passed

2. Claims for quality defects shall become statute-barred in 12 months. The deadline will begin with the passing of the risk (Subclause 6).

3. The buyer has to report quality defects to us immediately in writing.

4. In case of reports of defects payments of the buyer may be withheld in a scope, which is in reasonable relation to the occurred quality defects. If the defect is unjustifiably reported we are entitled to request reimbursement of the expenses incurred to us by the buyer.

5. We are first of all always to be granted the opportunity for the subsequent fulfilment within a reasonable period of time.

6. If the subsequent fulfilment fails the buyer can - irrespective of possible claims for damages - cancel the contract or reduce the remuneration. The buyer can only request reimbursement for fruitless expenses if we are responsible for the defect owing to wilful

7. Defects shall not exist with an only insignificant deviation from the agreed conditions, with an only insignificant impairment to the usability, with natural wear and tear or damages, which are caused after the risk has passed as a result of faulty or negligent treatment, excessive use, unsuitable operating equipment or owing to special external influences, which are not presumed according to the contract, as well as with software faults that cannot be reproduced. If improper changes or repair work is carried out by the buyer or by third parties then this and the thus incurred consequences shall not substantiate any defects either. The same shall apply if our stipulations concerning the handling and other instructions are not complied with and a proper maintenance is not carried out. 8. Claims of the buyer owing to the expenses, which are necessary for the purpose of the subsequent fulfilment, in particular transport, route, labour and material costs, are excluded if the expenses increase, because the object of the delivery has subsequently been taken to another location than the buyer's branch unless the transportation corresponds with its use as intended.

9. Statutory claims for recourse of the buyer against us shall only exist to the extent that the buyer has not reached any agreements with its buyer that go beyond the statutory claims for defects.

10. Subclause 9 shall apply to claims for damages. Further or other than claims regulated in this Subclause or in Subclause 9 owing to a quality defect are excluded.

§ 9 Industrial property rights and copyrights, defects of title

Insofar as not otherwise agreed, we are obliged to merely provide the delivery in the country of the place of delivery free of industrial property rights and copyrights of third parties (hereinafter property rights). Insofar as a third party asserts justified claims owing to the infringement of property rights due to deliveries provided by us and used as per contract against the buyer, we shall be liable towards the buyer as follows within the deadline determined in Subclause 8.2:

 We will, at our choice and at our costs, either obtain a right of use for the deliveries concerned, change these so that the property right is not infringed, or exchange these. If this is not possible for us at reasonable conditions, the buyer shall be entitled to the statutory rights to cancellation or reduction. The buyer can only request reimbursement for fruitless expenses if we are responsible for wilful intent or gross negligence. Our obli-

gation to pay compensation is oriented to Subclause 10. 2. The afore-mentioned obligations shall only exist if the buyer informs us immediately in writing about the claims asserted by third parties, does not recognise an infringement and we reserve the right to all defence measures and settlement negotiations. If the buyer discontinues the use of the delivery for reasons to minimise damages or for other impor-tant reasons he undertakes to inform the third party that the discontinuation of the use is not associated with a recognition of an infringement of a property right.

3. Claims of the buyer are excluded insofar as he is responsible for the infringement of property right.

4. Claims of the buyer are further excluded insofar as the infringement of property right is caused by special stipulations of the buyer, due to an application that is not forest for us or by the fact that the delivery is changed by the buyer or is used together with products not delivered by us.

5. In the event of infringements of property rights the provisions of Subclauses 8.4, 8.5 and 8.9 shall apply accordingly to the claims of the buyer regulated in Subclause 13. 6. Further or other claims of the buyer against us or our vicarious agents owing to a defect of title than those regulated in this Subclause 9 are excluded.

§ 10 Joint and several liability

Claims of the buyer for damages - irrespective of the legal nature of the asserted claim - are excluded

2. Excluded from this are:

a) Damages owing to the breach of essential contractual obligations. Deemed as essential are such contractual obligations, the fulfilment of which makes the proper execution of the contract possible at all and on the compliance with which the contractual partner may as a rule rely and depend on.

b) Damages from the injury to life, the body or the health if we are responsible for the breach of obligation. c) For other damages, which are due to a wilful or grossly negligent breach of duty,

whereby our breach of duty is deemed equivalent to that of our legal representatives or vicarious agents.

a) Liability according to the ProdHaftG [German Product Liability Act]
 a) A change to the burden of proof for the disadvantage of the buyer is not associated

with the afore-mentioned regulations. 4. Insofar as the liability for damages is excluded or limited against us, this shall also apply with regard to the personal liability for damages of our employees, our commercial agents and our vicarious agents.

§ 11 Obligations of the buyer to provide assistance

1. Assistance services of the buyer, which are explicitly or tacitly agreed within the framework of the contract, shall be carried out without a special remuneration unless explicitly otherwise agreed.

2. The buyer is obliged to inform us about all facts in time, from which it can be derived that goods and products in stock in our company, which we have made available with regard to the production capacities reported to us, cannot be used or not used in full. If residual stocks remain the buyer shall take over the stocks and the, if applicable incurred destruction costs in the event of a premature change to its material scheduling. This shall also apply to products, with which we had to order minimum quantities on the part of our suppliers if we have informed the customer hereof in advance.

3. The buyer guarantees that the products supplied by him for processing are suitable for this purpose. We are not obliged to examine the products supplied by the buyer for the condition and the suitability for the further processing. Within the framework of ongoing business relationships as well as if an object for processing has initially been inspected, tested and released, the buyer undertakes to inform us of each product change without request in writing. In the case of regular processing of objects the buyer is further obliged to examine the object that is to be processed by us for deviations and changes for each change to the production conditions and in his company, in particular with the exchange of tools, machines or with the introduction of new production processes and to notify us of such changes and modifications in writing. 4. We do not have to examine the instructions of our buyers, the material selection or

other regulations, which are made by our buyer, for their accuracy.

5. Therefore, the buyer has to examine all instructions, which he issues as well as the quality of the materials stipulated or made available to us for the compliance with the statutory and technical regulations.

6. If the buyer is in default with regard to his obligation for provision or to provide assistance after a written warning we are entitled to the statutory rights.

7. Goods may only be returned with the supplier's express permission. Any returned goods must be delivered free in their original packaging and must be accompanied by the return receipt provided by the supplier. The goods must be in their original state, i.e. undamaged and fully functional. Returned goods will no longer be accepted when six months have lapsed from the date of delivery. Returns of specially designed or custom made items, as well as used goods will not be accepted. We will charge a handling fee of 20 % - 40 % of the value of the goods, however, at least EUR 100 per item plus statutory VAT. Following presentation of appropriate evidence, the supplier reserves the right to charge a higher amount to the purchaser in individual cases; the purchaser is free to prove that the damage was lower.

§ 12 Place of performance and place of jurisdiction/miscellaneous 1. The place of performance and place of payment is the registered seat of our company in Sontheim/Brenz.

Company in Sontheim/Brenz.
 The law of the Federal Republic of Germany is to be exclusively applied to the contractual relationship. The application of the Convention of the United Nations of 11 April 1980 concerning Contracts for the International Sale of Goods (CISG "Law governing the sale of goods of Vienna") is excluded.
 With all disputes ensuing from the contractual relationship, if the orderer is a merchant, a legal entity under public law or a special fund under public law, the action is to be filed at the court that has in incident for our bendra under when an application of the contractual relationship.

is to be filed at the court that has jurisdiction for our headquarters. We are also entitled to file action at the headquarters of the orderer.

4. We store your data according to Section23 Federal Data Protection Act.

RÖHM GmbH

89565 Sontheim (Germany)

Status: July 2019



General Service Terms (ASB) of RÖHM GmbH, Sontheim

1. Validity 1.1 These ASB form the basis for all business transactions with our customers, which refer to the repair or maintenance of the products manufactured or delivered by us in sofar as these customers concern entrepreneurs within the meaning of Section 14 BGB [German Civil Code].

Contradictory, supplementary contractual terms and conditions of the customer or those which deviate from these ASB will not be recognised.
 Within the framework of a regular business relationship these ASB will also be valid

after the effective inclusion for the first time if we do not explicitly refer hereto in follow-up transactions.

1.4 Insofar as the ASB do not include any regulations, the General Terms of Sale and Delivery of RÖHM GmbH shall apply.

2. Offer and conclusion of the contract

 Our offers are - insofar as not explicitly marked as binding - without obligation and merely to be understood as invitatio ad offerendum. The right is reserved to an interim sale

2.2 Contracts with us will only be concluded with our written acceptance declaration or - if such is not carried out - by our delivery and service. Changes and supplementations to the contracts concluded with us require a written form.

2.3 If the object of maintenance or repair was not delivered by us then the customer has to point out existing industrial property rights with regard to the object if we are not responsible for any fault the customer shall indemnify us from possible claims of third parties from industrial property rights.

2.4 Insofar as we are responsible for negligence Par. 2.3 shall apply accordingly

3. Contractual parts

The offer and the product list respectively available to us and the customer are a part of the contract.

4. Technical documents and plans

4.1 All rights to our offer documents as well as documents, which have been handed over, shall remain reserved. 4.2 The customer shall recognise our rights and will not reproduce the documents in full

or in part, not make these accessible to third parties or use these for any other purpose than that for which they were handed over to him without our prior written authorization.

5. Scope of services, maintenance, condition of device, repair

5.1 Decisive for the scope of our delivery and service is our binding offer or – if such is not available – our written declaration of acceptance. Both individual services can be agreed, which are principally to be remunerated according to Subclause 12.1, as well as the service packages described under Subclause 5.2, which are to be remunerated according to 12.2 respectively 12.3.

5.2 The following activities are a part of our service obligation with the processing of service packages

- 5.2.1 Commissioning of service skilled execution of the necessary commissioning of the clamping device and control at the place of installation in line with the regulations of the manufacturer.
- assembly work over the course of the commissioning together with the machine manufacturer
- first instructions and operator training

we will invoice separate requests for the training with regard to the maintenance and use as separate work.

5.2.2 Inspection service

Skilled execution of the necessary inspection of the clamping device and control at the place of installation in line with the regulations of the manufacturer. Insofar as additional maintenance or repairs become necessary at the customer's request or owing to special loads, these are to be remunerated separately by the customer.

5.2.3 Maintenance service

Skilled execution of the necessary maintenance of the clamping device and control at the place of installation in line with the regulations of the manufacturer. Insofar as additional repairs become necessary at the customer's request or owing to special loads, these are to be remunerated separately by the customer.

5.3 The service obligation shall begin with the purchase or conclusion of a service pa-ckage. With the purchase or conclusion of a service package after the expiry of the warranty period the service obligation of RÖHM shall only refer to such products, which are capable of use and free of defects at the time of the conclusion or purchase of the service package. This is to be ensured by an inspection of the products; if defects are determined these are to be remedied before the start of validity of the service package by a necessary repair liable to costs; this repair is not part of the service package. 5.4 Our service obligation shall not include carrying out work on products and accesso-

ries, which was(were) not delivered by us.

5.5 Our service obligation shall lapse if the product was not subjected to the function and safety tests according to the details in the operating instructions or third parties have carried out work on the products concerned without our prior written consent unless this work has no disadvantageous influence on the provision of our service. The same shall apply if the products have been damaged due to causes for which we are not responsible, for example by water, fire, stroke of lightning or other implications of force majeure as

well as with improper treatment by the customer or third parties. 5.6 Depending on the use and type of the product an overhaul may be necessary after longer use. This is the case if the costs of a repair exceed the current value of the product. Overhaul within this meaning is also the necessary new acquisition of a product in the absence of available spare parts. Overhauls are not part of the service obligation within the service packages. If we are of the opinion that a products that is to be maintained by us under a service package requires an overhaul, we will inform the customer hereof by stating the current value estimated by us and submit an offer for the overhaul to the customer with a remuneration calculated according to 12.1.

6. Repair/service that cannot be carried out

6.1 The services provided concerning the details of a cost estimate as well as the further incurred and to be proven work (fault search time equal to working hours) will be invoiced to the customer if the repair cannot be carried out due to reasons for which RÖHM GmbH is not responsible, in particular because the fault for which a complaint will be made did not occur during the inspection, spare parts cannot be procured, the customer culpably missed the agreed date or the contract was terminated during the execution. 6.2 The object of repair only needs to be restored to the original condition again at the

explicit request of the customer against reimbursement of the costs unless the underta ken work was not necessary.

6.3 In case of a repair that cannot be carried out RÖHM GmbH shall not be liable subject to sentence 2 for damages to the object of repair, the breach of contractual secondary obligations and for damages, which were not suffered to the object of repair itself, no matter to which legal grounds the customer refers. RÖHM, on the other hand, will be liable in case of wilful intent, with gross negligence of the owner / the executive bodies or executives as well as with the culpable breach of essential contractual duties. Such contractual obligations are deemed essential, the fulfilment of which makes the proper execution of the contract possible at all and the compliance with which the contractual partner may as a rule rely and depend upon.

7. Duration of the service

7.1 The details with regard to the duration of repairs and services are based upon estimates and merely serve as information and a first estimate by the customer. They are therefore not binding if they have not been explicitly marked as binding.

7.2 In case of subsequently placed additional and extension orders or with necessary additional repair work the agreed repair deadline shall be extended accordingly.

8. Obligations to provide assistance of the customer

8.1 The customer has to draw our attention to the statutory, official and company safety and other regulations applicable at the place of destination of our delivery and service, which refer to the delivery, the assembly and the operation.

8.2 The customer will inform us with or immediately after his order about possible special features of the place of installation, which may have an implication on the proper function of the products, in particular about the structural condition and the concrete operating environment.

8.3 The customer shall ensure - also during the warranty period according to Subclause 17.5 - a regular and skilled maintenance of the products delivered by us insofar as this was not taken over by us as per contract.

8.4 The customer shall dispose of the goods delivered by us at his own responsibility and at his own costs according to the respective valid regulations. We are not obliged to create a possibility for the return unless this would have been stipulated by law.

8.5 The customer has to support the repair / maintenance personnel with the execution of the repair at his own costs.

8.6 The customer has to take the special measures, which are necessary for the protection of persons and objects at the workplace. He also has to inform the repair managers about existing special safety regulations insofar as these are of significance for the repair personnel. He shall inform us in case of breaches of the repair personnel of such safety regulations. In case of serious breaches he can refuse the infringing party access to the repair location by mutual agreement with the repair manager.

8.7 The customer shall bear a supervisory and assistance obligation for the compliance with the statutory working time limits. Breaches are to be reported to RÖHM GmbH. 8.8 The customer is obliged to provide the reasonable and necessary technical assi-stance at his costs, in particular to:

a) Provision of the necessary, suitable assistants in the number that is necessary for the repair and for the necessary time; the assistants have to follow the instructions of the repair manager. We do not assume any liability for the assistants. If a defect or damages were caused by the assistants owing to instructions of the repair manager, then the regulations of Sections 17 and 18 shall apply accordingly. b) Undertaking of all construction, bedding and scaffolding work including the procure-

ment of the necessary building materials.

c) Provision of the necessary devices and heavy tools as well as the necessary commodities and required materials.

d) Provision of heating, lighting, operating power, water, including the necessary connections.

e) Provision of necessary, dry rooms, which can be locked for the storage of the tool for the repair personnel.

f) Protection of the repair place and materials against harmful influences of all kinds, cleaning of the repair place.

g) Provision of suitable, theft-proof recreation rooms and work rooms (with heating, ligh-

ting, washing possibility, sanitary facilities) and First Aid for the repair personnel. h) Provision of the materials and undertaking of all other acts, which are necessary for the adjustment of the object of repair and for carrying out a testing that is envisaged as per contract

8.9 The technical assistance of the orderer must guarantee that the service can be started immediately after the arrival of our personnel and carried out without delay until the acceptance by the orderer. Insofar as special plans or instructions of RÖHM are neces-sary, RÖHM shall make these available to the orderer in time.

9. Obligations of the customer to provide assistance in case of maintenance

9.1 The products are to be used as intended and according to their protection type and in line with the operating instructions together with their annexes.

9.2 In case of an agreement of one of the service packages described in Subclause 5, the customer will place the products that are to be installed, maintained or repaired into a faultless condition, capable of use before conclusion of the contract at his own costs if the products are not already in such a condition. If the customer does not properly satisfy this obligation either after a warning on our part and within the deadline we are entitled to accordingly cancel the contract or the delivery. Further claims for damages on our part shall remain unaffected.

9.3 If the customer uses the maintenance service interferences are to be reported to us immediately in writing, in detail and in an understandable manner.

9.4 Our employees and vicarious agents are to be granted the unimpeded and safe access to the products. In case of delays for which the customer is responsible he is obliged to remunerate the waiting times of our employees and vicarious agents resulting from the delay separately.

9.5 The customer shall refrain from commission third parties with the services during the term of a service agreement, which we have to provide according to the agreement or from performing this work himself.

9.6 The customer has to draw our attention to the statutory, official and company safety regulations and other regulations applicable at the place of destination of our delivery and service, which refer to the delivery, the assembly and the operation.

10. Inspection and acceptance

10.1 Services will be provided by us according to the guidelines of our quality control and deliveries inspected accordingly. If the customer requests further inspections then these are to be agreed in writing and paid by the customer. This shall relate e.g. to special tests for the acceptance.



General Service Terms (ASB) of RÖHM GmbH, Sontheim

10.2 The customer undertakes to accept our services under this contract immediately after the report that they have been completed. Upon request he has to declare their acceptance in writing towards our employees or vicarious agents insofar as there is no essential defect. This is carried out by the signing of the service report.

10.3 Our services shall be deemed as accepted free of defects with the re-commencement of the operational use of the maintained or repaired product, in particular for production purposes, if no defects have been previously reported by the customer.

11. Cost details and cost estimate

11.1 The creation of the cost estimates is liable to costs if the execution of the repair is not approved.

11.2. The costs for a cost estimate amount to the flat rates fixed in the current price list. 11.3 If the repair cannot be carried out at these costs or if our employees or vicarious agents consider the execution of additional work to be necessary during the repair the customer's consent is to be obtained if the stated costs are exceeded by more than 15%.

12. Remuneration, maturity and terms of payment

12.1 Insofar as not otherwise agreed and there is no warranty case our services are to be remunerated according to the actual work requirement pursuant to our respectively valid general price lists. The time required by our employees will be settled in time sections of 15 min. In addition to the time required for the work that is to be performed in these cases the customer will pay the travelling and waiting times, overtime surcharges, expenses, travelling and accommodation costs as well as the costs of spare parts, materials subject to wear and tear and consumables and replacement part sets according to our prices lists or in line with the offer.
12.2 Insofar as a flat rate remuneration was agreed for a service package, our work

12.2 Insofar as a flat rate remuneration was agreed for a service package, our work and travelling costs and expenses are thus covered, not however the costs for waiting times, overtime at the customer's request, spare parts, materials subject to wear and tear and consumables, replacement parts sets as well as other accessories. Our work for if applicable necessary repairs is to be remunerated separately by the customer according to Subclause 12.1.

12.3 The prices for our services can be derived from the respective price list valid upon conclusion of the contract and are deemed ex works plus value added tax. The calculation basis for the remuneration is the one-shift operation, i.e. a use of the products up to 160 hours in a calendar month. A surcharge to the list price of 50% is charged for the two-shift operation, a surcharge of 100% for the three-shift operation. The above two rates shall only apply to the service packages described under Subclause 5... If the customer requests assignments outside of our normal working hours (Mo - Fr, 6:30 am - 6:30 pm, a max. of 7 h per day) surcharges will be calculated according to the respective valid price list.

12.4 If our personnel and material costs are increased then we are entitled to adjust the contractual prices after the expiry of the first year up to a maximum of 5% above the price of the previous year. Price changes will be announced to the customer at least one month before the new contractual prices come into force. The customer is entitled to terminate the contract effective as of the time at which the new price would become valid for him for the first time.

13. Transport and insurance with the repair in the plant of RÖHM GmbH

3.1 The object for repair will be delivered by the customer to us at his costs together with the repair and service form and after execution of the repair collected by the customer again or return to him at the customer's costs.

13.2 The customer shall bear the risk of transport.

13.3 At the customer's request a shipment carried out by us will be insured at the customer's costs against the insurable transport risks, e.g. theft, breakage and fire. 13.4 No insurance cover exists during the repair time in our plant. The customer has to ensure the maintenance of the existing insurance cover for the object of repair e.g. with regard to fire, pipe water, storm and machine breakage insurance. Insurance cover can only be procured for these risks at the explicit wish and costs of the customer.

13.5 In case of delay of the customer with the take-over we can charge a storage fee for the storage in our plant. The object of repair can also be stored otherwise at our discretion. The costs and risk of the storage during the delay shall be for the expense of the customer.

14. Repair deadline

14.1. The details concerning the repair deadlines are based on estimates and merely serve for the purpose of information and first orientation. They are therefore not binding unless this is explicitly agreed.

14.2. The agreement of a binding repair deadline, which must be described as binding, can only be requested by the customer if the scope of the work has been precisely determined.

14.3. The binding repair deadline will have been adhered to if by the time that it expires the object of repair is ready for take-over by the customer, in the event of a contractually envisaged testing ready for its execution.

14.4. In case of subsequently placed additional and extension orders or with necessary additional repair work the agreed repair deadline will be extended accordingly.14.5. If the repair is delayed due to measures within the scope of industrial disputes,

14.5. If the repair is delayed due to measures within the scope of industrial disputes, in particular strike and lock-out as well as the occurrence of circumstances, which were not caused by us, a reasonable extension to the repair deadline will occur insofar as such impediments have as proven a substantial influence on the completion of the repair; this shall also apply if such circumstances occur after we are in default.

15. Ban on offsetting and assignment; subcontractors

15.1 The customer is only entitled to offsetting in the event of undisputed claims or claims which have been declared final and binding. This shall not apply if the customer asserts claims in the reciprocal relationship, in particular claims for defects.15.2 The assignment of rights of the customer from contractual relationships with us

15.2 The assignment of rights of the customer from contractual relationships with us presumes our prior consent in order to be valid. This shall not apply insofar as Section 354 a HGB [German Commercial Code] applies.

15.3 We are entitled to use third parties in order to fulfil our contractual obligations. **16. Reservation of title**

16.1 The goods delivered by us shall remain our property until the payment of all of our claims against the customer, no matter for what legal grounds, also future ones. In case of current account the afore-mentioned property shall be deemed as security for our balance claim.

16.2 The customer may only sell within the framework of his customary business transactions and neither pledge, nor assign the goods as collateral. The customer hereby assigns us for security of our payment claims against him, in the amount of the value of our delivery and service, all claims with all secondary rights, which he acquires against his buyer owing to such a sale.

16.3 Ás long as the property has not yet been assigned, the customer has to inform us immediately in writing if the delivered object is attached or is exposed to other interventions of third parties. Insofar as the third party is not in the position to reimburse us the court and out-of-court costs of an action according to Section 771 ZPO [German Code of Civil Procedure] the customer shall be liable for the loss incurred to us.

16.4. We undertake to release the securities to which we are entitled at the customer's request insofar as their value exceeds the claims which are to be secured by more than 20 %."

17. Warranty

17.1 Insofar as the creation of a work has been agreed and thus the law governing contracts for work and services applies the following shall apply: If our services are faulty then we are first of all entitled and obliged to subsequent satisfaction according to Section 634 No. 1 BGB. If the subsequent satisfaction finally fails the customer can according to Section 634 No. 3 cancel the contract or reduce the remuneration and according to Section 634 No. 4 BGB request damages. Claims of the customer for reimbursement of expenses according to Section 634 No. 2 BGB (self-execution) are excluded. Subclause 18 shall apply to claims for damages.

17.2 Insofar as we provide planning services without executing these and thus the law governing service contracts applies (e.g. in the event of a breach of our duties under Subclauses 5.2.1, 5.2.2 and 5.2.3) the following applies: If our services are faulty then we are first of all entitled and obliged to subsequent improvement. If the subsequent improvement finally fails the customer is entitled to damages according to Subclause 18.

17.3 Excluded from the warranty are damages as a result of natural wear and tear, faulty maintenance – insofar as we have not carried out this maintenance as per contract, failure to comply with operating equipment regulations, excessive use, unsuitable operating equipment, chemical or electrolytic influences, faulty construction and assembly work of third parties as well as other causes, for which we are not responsible.

17.4 The warranty shall lapse if the customer or third party makes changes or repairs to our services /products without our prior written consent unless the defect is not a result thereof.

17.5 Claims of the customer owing to defects of quality and title shall become statutebarred with the expiry of 12 months after the acceptance of the work or the knowledge of defects with the provision of planning services.

18. Liability

18.1 We shall be liable to an unlimited extent in case of wilful intent and gross negligence as well as with the injury to life, the body and the health as well as with the culpable breach of essential contractual obligations. Deemed as essential are such contractual obligations, the fulfilment of which makes the proper execution of the contract possible at all and the compliance with which the contractual partner may as a rule rely and depend on.

18.3 Incidentally our liability is excluded.

18.4 A liability according to the Product Liability Act remains unaffected.

18.5 The personal liability of our legal representatives and vicarious agents is limited as our own liability according to the afore-mentioned provisions.

19. Term of the contract; termination

19.1 Service agreements according to Subclause 5. shall come into force when signed by both parties and shall initially apply until the end of the calendar year, that follows the year in which the contract was concluded. The contractual relationship will subsequently be extended respectively by one further year unless it is terminated by one of the parties with a period of notice of 3 months to the end of the second or a following year. Contractual relationships can be terminated on the whole or only with regard to individual products.

19.2 The right to the extraordinary termination for an important reason remains unaffected.

20. Place of jurisdiction; applicable law

20.1 With all disputes ensuing from the contractual relationship if the orderer is a merchant, a legal entity under public law or a special fund under public law, the action is to be filed at the court that has jurisdiction for our headquarters. We are also entitled to file an action at the headquarters of the orderer.

20.2 The legal relationship is subject to the law of the Federal Republic of Germany. German international private law and the Viennese Convention of the United Nations concerning Contracts for the International Sale of Goods (CISG) will not apply.

RÖHM GmbH

89565 Sontheim (Germany)

Status: October 2015











Heinrich-Röhm-Straße 50 89567 Sontheim/Brenz Germany Tel +49 7325 16 0 Fax +49 7325 16 510 info@roehm.biz www.roehm.biz



ld.-Nr. 1178262 / 0819 MA